UNIT **CLOSED CIRCUIT COOLER** MODEL # NTS eco-LSWE 8P-6O24-Z

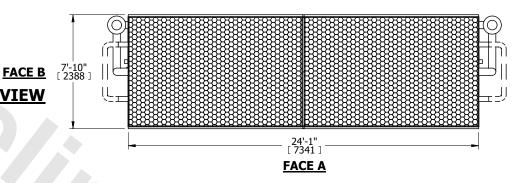
EVAPCO, INC. Evapea

DWG. # REV. WLEP82412-DRD-SF DATE 8/17/2025 SERIAL #

NOTES:

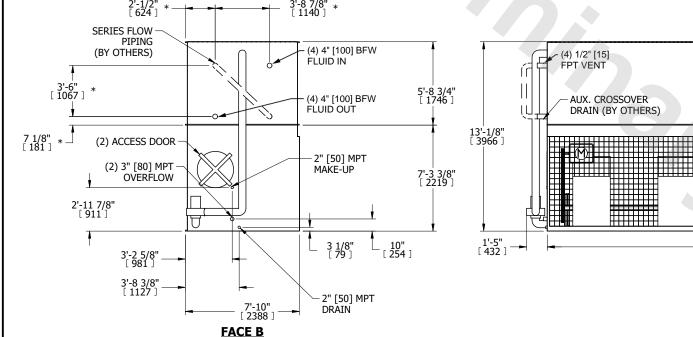
- 1. (M)- FAN MOTOR LOCATION 2. MPT DENOTES MALE PIPE THREAD FPT DENOTES FEMALE PIPE THREAD BFW DENOTES BEVELED FOR WELDING **GVD DENOTES GROOVED** FLG DENOTES FLANGE
- PE DENOTES PLAIN END 3. +UNIT WEIGHT DOES NOT INCLUDE
- ACCESSORIES (SEE ACCESSORY DRAWINGS) 4. 3/4" [19mm] DIA. MOUNTING HOLES. REFER TÓ
- RECOMMENDED STEEL SUPPORT DRAWING 5. DIMENSIONS LISTED AS FOLLOWS: ENGLISH FT IN
- 6. * APPROXIMATE DIMENSIONS DO NOT USE FOR PRE-FABRICATION OF CONNECTING PIPING
- 7. HEAVIEST SECTION IS COIL SECTION
- 8. MAKE-UP WATER PRESSURE 20 psi [137 kPa] MIN, 50 psi [344 kPa] MAX
- 9. SERIES FLOW PIPING AND AUX. CROSSOVER DRAIN ARE BY OTHERS

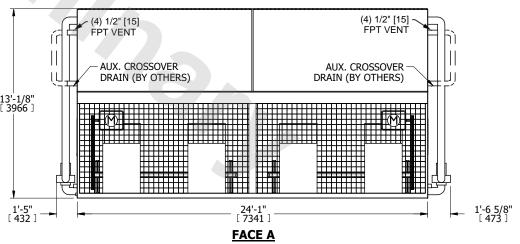
PLAN VIEW



FACE C

FACE D





SHIPPING WEIGHT

34600 lbs+ [15695] kg+

OPERATING WEIGHT

47870 lbs+ [21715] kg+

HEAVIEST SECTION WEIGHT

13600 lbs+ [6170] kg+

NO. OF SHIPPING SECTIONS

DRAWN BY: