UNIT CLOSED CIRCUIT COOLER

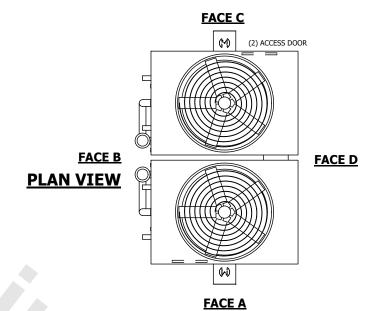
MODEL # eco-ATWB 17-5J12 SCALE NTS

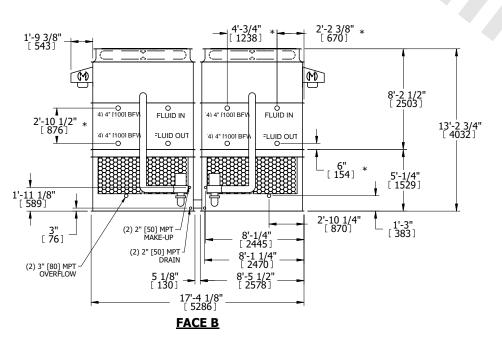
EVAPCO, INC. Evapeo

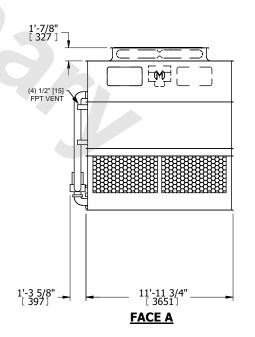
DWG. # WB3171210-DRD-ST REV. SERIAL # DATE 9/13/2025

## NOTES:

- 1. (M)- FAN MOTOR LOCATION
- 2. HEAVIEST SECTION IS UPPER SECTION
- 3. MPT DENOTES MALE PIPE THREAD
  FPT DENOTES FEMALE PIPE THREAD
  BFW DENOTES BEVELED FOR WELDING
  GVD DENOTES GROOVED
  FLG DENOTES FLANGE
  PE DENOTES PLAIN END
- 4. +UNIT WEIGHT DOES NOT INCLUDE ACCESSORIES (SEE ACCESSORY DRAWINGS)
- 5. MAKE-UP WATER PRESSURE 20 psi MIN [137 kPa], 50 psi MAX [344 kPa]
- 6. \*-APPROXIMATE DIMENSIONS DO NOT USE FOR PRE-FABRICATION OF CONNECTING PIPING
- 7. 3/4" [19mm] DIA. MOUNTING HOLES. REFER TO RECOMMENDED STEEL SUPPORT DRAWING.
- 8. DIMENSIONS LISTED AS FOLLOWS: ENGLISH FT-IN METRIC [mm]







SHIPPING WEIGHT 32780 lbs+ [14870] kg+

OPERATING WEIGHT

45880 lbs+ [20815] kg+

HEAVIEST SECTION WEIGHT

14520 lbs+ [6590] kg+

NO. OF SHIPPING SECTIONS

DRAWN BY: