UNIT **CLOSED CIRCUIT COOLER** MODEL # NTS eco-ATWB 17-6K12

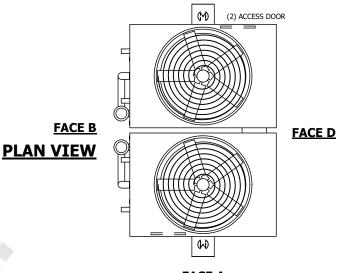
EVAPCO, INC. Evapeo

DWG. # REV. WB3171212-DRD-ST DATE 9/13/2025 SERIAL #

## NOTES:

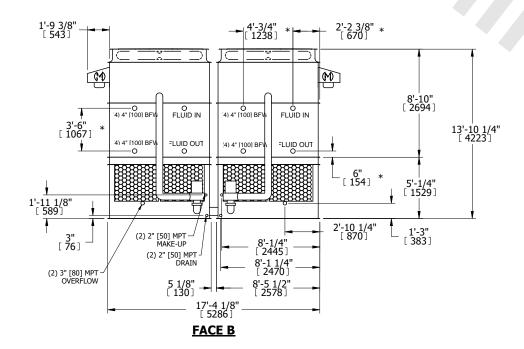
- 1. (M)- FAN MOTOR LOCATION
- 2. HEAVIEST SECTION IS UPPER SECTION
- 3. MPT DENOTES MALE PIPE THREAD FPT DENOTES FEMALE PIPE THREAD BFW DENOTES BEVELED FOR WELDING **GVD DENOTES GROOVED** FLG DENOTES FLANGE PE DENOTES PLAIN END
- 4. +UNIT WEIGHT DOES NOT INCLUDE ACCESSORIES (SEE ACCESSORY DRAWINGS)
- 5. MAKE-UP WATER PRESSURE 20 psi MIN [137 kPa], 50 psi MAX [344 kPa]
- 6. \*-APPROXIMATE DIMENSIONS DO NOT USE FOR PRE-FABRICATION OF CONNECTING
- 7. 3/4" [19mm] DIA. MOUNTING HOLES. REFER TO RECOMMENDED STEEL SUPPORT DRAWING.
- 8. DIMENSIONS LISTED AS FOLLOWS: **ENGLISH FT-IN** METRIC [mm]

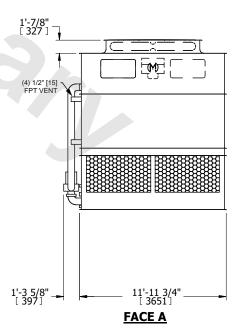




**FACE C** 

## **FACE A**





**SHIPPING** 37360 lbs+ [16950] kg+ WEIGHT

OPERATING WEIGHT

51600 lbs+ [23410] kg+

HEAVIEST SECTION WEIGHT

16810 lbs+ [7625] kg+

NO. OF SHIPPING SECTIONS

DRAWN BY: SLR