UNIT **CLOSED CIRCUIT COOLER** MODEL # NTS eco-ATWB 9-6K12-Z

EVAPCO, INC. Evapea

DWG. # REV. WB3091212-DRC-SF DATE 8/5/2025 SERIAL #

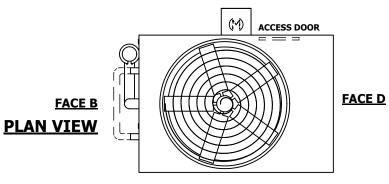
## NOTES:

- 1. (M) FAN MOTOR LOCATION
- 2. HÉAVIEST SECTION IS UPPER SECTION
- 3. MPT DENOTES MALE PIPE THREAD FPT DENOTES FEMALE PIPE THREAD BFW DENOTES BEVELED FOR WELDING **GVD DENOTES GROOVED** FLG DENOTES FLANGE PE DENOTES PLAIN END
- 4. + UNIT WEIGHT DOES NOT INCLUDE ACCESSORIES (SEE SEPARATE DRAWINGS FOR ACCESSORIES)
- 5. MAKE-UP WATER PRESSURE 20 psi MIN [137 kPa], 50 psi MAX [344 kPa]
- 6. \* APPROXIMATE DIMENSIONS DO NOT USE FOR PRE-FABRICATION OF CONNECTING
- 7. SERIES FLOW PIPING AND AUX. CROSSOVER DRAIN BY OTHERS
- 8. 3/4" [19MM] DIA. MOUNTING HOLES. REFER TO RECOMMENDED STEEL SUPPORT DRAWING.
- 9. DIMENSIONS LISTED AS FOLLOWS:

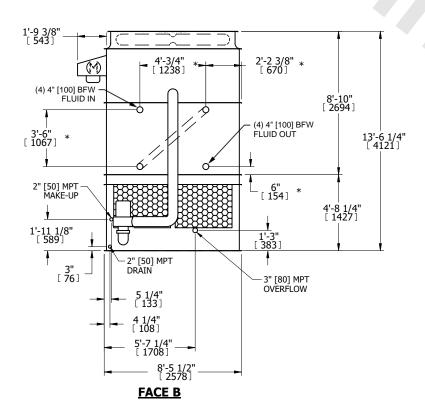
**ENGLISH FT-IN** METRIC [mm]

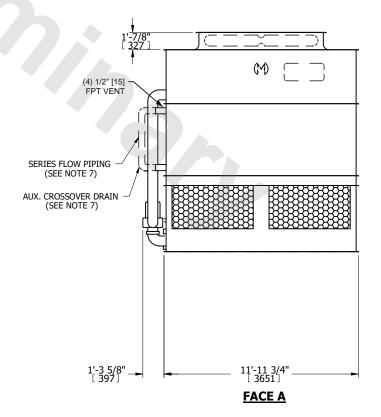






**FACE A** 





**SHIPPING** 18680 lbs+ [8475] kg+ WEIGHT

OPERATING WEIGHT

25800 lbs+ [11705] kg+

HEAVIEST SECTION WEIGHT

16810 lbs+ [7625] kg+

NO. OF SHIPPING SECTIONS

DRAWN BY: JLG