UNIT CLOSED CIRCUIT COOLER

MODEL # eco-ATWB 24-5N12-Z SCALE NTS

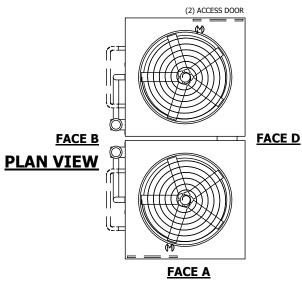
EVAPCO, INC. Evapco

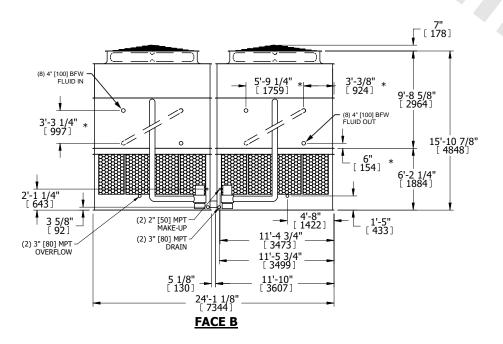
DWG. # WB3241210-DRD-SF REV. SERIAL # DATE 9/13/2025

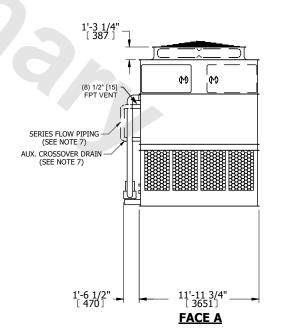
## NOTES:

- 1. (M)- FAN MOTOR LOCATION
- 2. HEAVIEST SECTION IS UPPER SECTION
- 2. HEAVIEST SECTION IS OFFER SECTION
  3. MPT DENOTES MALE PIPE THREAD
  FPT DENOTES FEMALE PIPE THREAD
  BFW DENOTES BEVELED FOR WELDING
  GVD DENOTES GROOVED
  FLG DENOTES FLANGE
  PE DENOTES PLAIN END
- 4. +UNIT WEIGHT DOES NOT INCLUDE ACCESSORIES (SEE ACCESSORY DRAWINGS)
- 5. MAKE-UP WATER PRESSURE 20 psi MIN [137 kPa], 50 psi MAX [344 kPa]
- 6. \*-APPROXIMATE DIMENSIONS DO NOT USE FOR PRE-FABRICATION OF CONNECTING PIPING
- SERIES FLOW PIPING AND AUX. CROSSOVER DRAIN BY OTHERS.
- 8. 3/4" [19MM] DIA. MOUNTING HOLES. REFER TO RECOMMENDED STEEL SUPPORT DRAWING.
- 9. DIMENSIONS LISTED AS FOLLOWS: ENGLISH FT-IN METRIC [mm]









SHIPPING WEIGHT

46960 lbs+ [21305] kg+

OPERATING WEIGHT

67440 lbs+ [30595] kg+

HEAVIEST SECTION WEIGHT

20770 lbs+ [9425] kg+

NO. OF SHIPPING SECTIONS

DRAWN BY: JLG