UNIT **CLOSED CIRCUIT COOLER** MODEL # NTS eco-ATWB 24-6L14-Z

EVAPCO, INC. Evapco

DWG. # REV. WB3241412-DRC-SF DATE 9/12/2025 SERIAL #

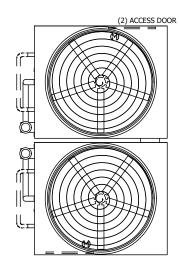
FACE D

NOTES:

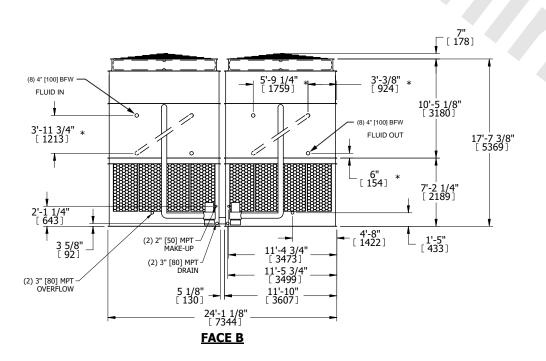
- 1. (M)- FAN MOTOR LOCATION
- 2. HEAVIEST SECTION IS UPPER SECTION
- 3. MPT DENOTES MALE PIPE THREAD FPT DENOTES FEMALE PIPE THREAD BFW DENOTES BEVELED FOR WELDING **GVD DENOTES GROOVED** FLG DENOTES FLANGE PE DENOTES PLAIN END
- 4. +UNIT WEIGHT DOES NOT INCLUDE ACCESSORIES (SEE ACCESSORY DRAWINGS)
- 5. MAKE-UP WATER PRESSURE 20 psi MIN [137 kPa], 50 psi MAX [344 kPa] 6. *-APPROXIMATE DIMENSIONS DO NOT USE
- FOR PRE-FABRICATION OF CONNECTING
- 7. SERIES FLOW PIPING AND AUX. CROSSOVER DRAIN BY OTHERS.
- 8. 3/4" [19MM] DIA. MOUNTING HOLES. REFER TO RECOMMENDED STEEL SUPPORT DRAWING.
- 9. DIMENSIONS LISTED AS FOLLOWS: **ENGLISH FT-IN** METRIC [mm]



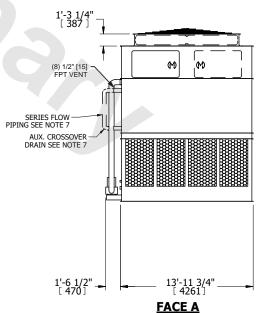
FACE C



FACE B PLAN VIEW



FACE A



SHIPPING WEIGHT

61300 lbs+ [27810] kg+

OPERATING WEIGHT

87140 lbs+ [39530] kg+

HEAVIEST SECTION WEIGHT

27590 lbs+ [12515] kg+

NO. OF SHIPPING SECTIONS

DRAWN BY: JLG