UNIT CLOSED CIRCUIT COOLER

MODEL # eco-ATWB 20-3I12-Z SCALE NTS

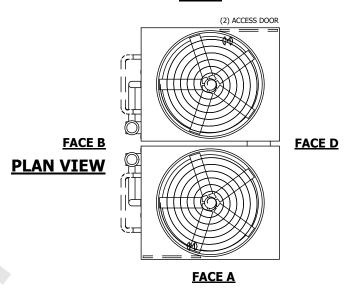
EVAPCO, INC. Evapco

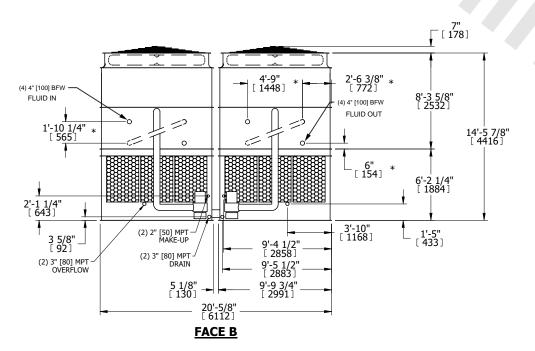
DWG. # WB36M1206-DRC-SF REV.
SERIAL # DATE 9/14/2025

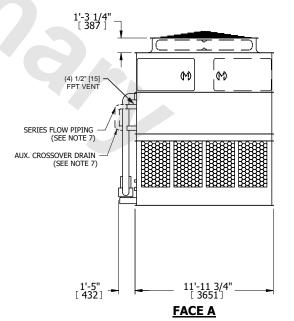
NOTES:

- 1. (M)- FAN MOTOR LOCATION
- 2. HEAVIEST SECTION IS UPPER SECTION
- 3. MPT DENOTES MALE PIPE THREAD
 FPT DENOTES FEMALE PIPE THREAD
 BFW DENOTES BEVELED FOR WELDING
 GVD DENOTES GROOVED
 FLG DENOTES FLANGE
 PE DENOTES PLAIN END
- 4. +UNIT WEIGHT DOES NOT INCLUDE ACCESSORIES (SEE ACCESSORY DRAWINGS)
- 5. MAKE-UP WATER PRESSURE 20 psi MIN [137 kPa], 50 psi MAX [344 kPa]
- 6. *-APPROXIMATE DIMENSIONS DO NOT USE FOR PRE-FABRICATION OF CONNECTING PIPING
- SERIES FLOW PIPING AND AUX. CROSSOVER DRAIN BY OTHERS.
- 8. 3/4" [19mm] DIA. MOUNTING HOLES. REFER TO RECOMMENDED STEEL SUPPORT DRAWING.
- 9. DIMENSIONS LISTED AS FOLLOWS: ENGLISH FT-IN METRIC [mm]

FACE C







SHIPPING 29200 lbs+ [13245] kg+ WEIGHT

OPERATING WEIGHT

44220 lbs+ [20060] kg+

HEAVIEST SECTION WEIGHT

12040 lbs+ [5465] kg+

NO. OF SHIPPING SECTIONS

DRAWN BY: