UNIT **CLOSED CIRCUIT COOLER** MODEL # NTS eco-ATWB 20-3J18-Z

EVAPCO, INC. evapco



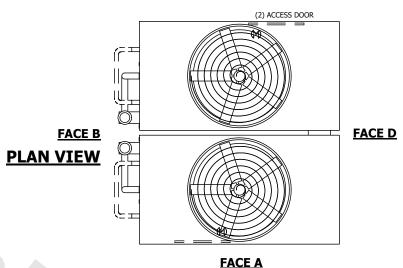
DWG. # REV. WB36M1806-DRC-SF SERIAL #

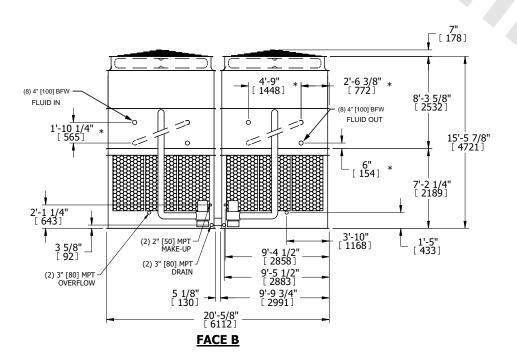
DATE 9/14/2025

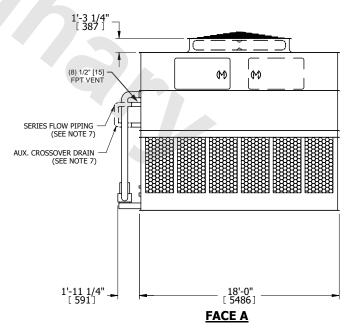
NOTES:

- 1. (M)- FAN MOTOR LOCATION
- 2. HEAVIEST SECTION IS UPPER SECTION
- 3. MPT DENOTES MALE PIPE THREAD FPT DENOTES FEMALE PIPE THREAD BFW DENOTES BEVELED FOR WELDING **GVD DENOTES GROOVED** FLG DENOTES FLANGE PE DENOTES PLAIN END
- 4. +UNIT WEIGHT DOES NOT INCLUDE ACCESSORIES (SEE ACCESSORY DRAWINGS)
- 5. MAKE-UP WATER PRESSURE 20 psi MIN [137 kPa], 50 psi MAX [344 kPa]
- 6. *-APPROXIMATE DIMENSIONS DO NOT USE FOR PRE-FABRICATION OF CONNECTING
- 7. SERIES FLOW PIPING AND AUX. CROSSOVER DRAIN BY OTHERS.
- 8. 3/4" [19mm] DIA. MOUNTING HOLES. REFER TO RECOMMENDED STEEL SUPPORT DRAWING.
- 9. DIMENSIONS LISTED AS FOLLOWS: **ENGLISH FT-IN** METRIC [mm]

FACE C







SHIPPING 42140 lbs+ [19115] kg+ WEIGHT

OPERATING WEIGHT

64700 lbs+ [29350] kg+

HEAVIEST SECTION WEIGHT

17400 lbs+ [7895] kg+

NO. OF SHIPPING SECTIONS

DRAWN BY: SLR