UNIT **CLOSED CIRCUIT COOLER** MODEL # NTS eco-ATWB 20-3M18-Z

EVAPCO, INC. evapco



DWG. # REV. WB36M1806-DRC-SF SERIAL #

DATE 6/18/2025

NOTES:

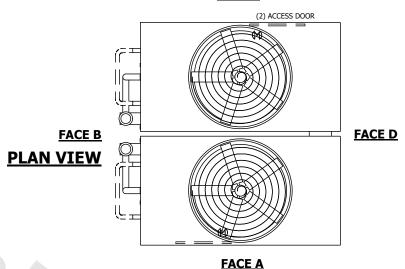
1. (M)- FAN MOTOR LOCATION

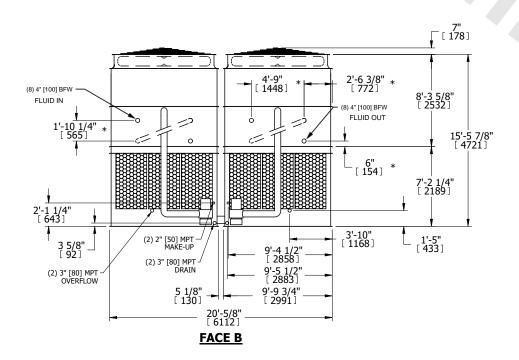
2. HEAVIEST SECTION IS UPPER SECTION

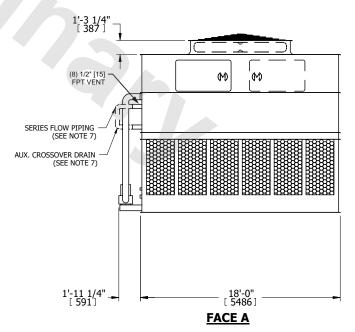
3. MPT DENOTES MALE PIPE THREAD FPT DENOTES FEMALE PIPE THREAD BFW DENOTES BEVELED FOR WELDING **GVD DENOTES GROOVED** FLG DENOTES FLANGE PE DENOTES PLAIN END

- 4. +UNIT WEIGHT DOES NOT INCLUDE ACCESSORIES (SEE ACCESSORY DRAWINGS)
- 5. MAKE-UP WATER PRESSURE 20 psi MIN [137 kPa], 50 psi MAX [344 kPa]
- 6. *-APPROXIMATE DIMENSIONS DO NOT USE FOR PRE-FABRICATION OF CONNECTING
- 7. SERIES FLOW PIPING AND AUX. CROSSOVER DRAIN BY OTHERS.
- 8. 3/4" [19mm] DIA. MOUNTING HOLES. REFER TO RECOMMENDED STEEL SUPPORT DRAWING.
- 9. DIMENSIONS LISTED AS FOLLOWS: **ENGLISH FT-IN** METRIC [mm]

FACE C







SHIPPING 42420 lbs+ [19245] kg+ WEIGHT

OPERATING WEIGHT

64980 lbs+ [29475] kg+

HEAVIEST SECTION WEIGHT

17540 lbs+ [7960] kg+

NO. OF SHIPPING SECTIONS

DRAWN BY: SLR