UNIT **CLOSED CIRCUIT COOLER** MODEL # NTS eco-ATWB 20-5K18-Z



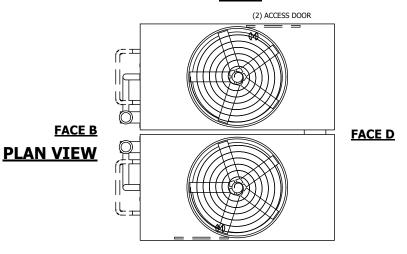
DWG. # REV. WB36M1810-DRC-SF DATE 9/17/2025 SERIAL #

## NOTES:

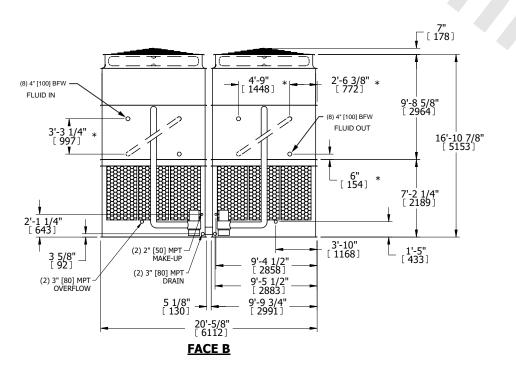
- 1. (M)- FAN MOTOR LOCATION
- 2. HEAVIEST SECTION IS UPPER SECTION
- 3. MPT DENOTES MALE PIPE THREAD FPT DENOTES FEMALE PIPE THREAD BFW DENOTES BEVELED FOR WELDING **GVD DENOTES GROOVED** FLG DENOTES FLANGE PE DENOTES PLAIN END
- 4. +UNIT WEIGHT DOES NOT INCLUDE ACCESSORIES (SEE ACCESSORY DRAWINGS)
- 5. MAKE-UP WATER PRESSURE 20 psi MIN [137 kPa], 50 psi MAX [344 kPa]
- 6. \*-APPROXIMATE DIMENSIONS DO NOT USE FOR PRE-FABRICATION OF CONNECTING
- 7. SERIES FLOW PIPING AND AUX. CROSSOVER DRAIN BY OTHERS.
- 8. 3/4" [19mm] DIA. MOUNTING HOLES. REFER TO RECOMMENDED STEEL SUPPORT DRAWING.
- 9. DIMENSIONS LISTED AS FOLLOWS: **ENGLISH FT-IN** METRIC [mm]

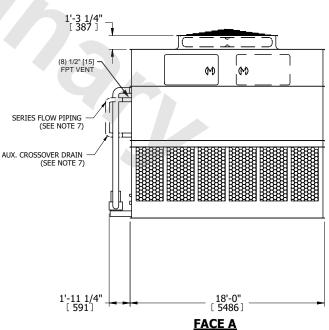


## FACE C



**FACE A** 





**SHIPPING** 57560 lbs+ [26110] kg+ WEIGHT

**OPERATING** WEIGHT

84080 lbs+ [38140] kg+

HEAVIEST SECTION WEIGHT

25110 lbs+ [11390] kg+

NO. OF SHIPPING SECTIONS

DRAWN BY: SLR