UNIT CLOSED CIRCUIT COOLER

MODEL # eco-ATWB 20-6M24-Z SCALE NTS

EVAPCO, INC. Evapco

DWG. # WB36M2412-DRC-SF REV. SERIAL # DATE 6/18/2025

DRAWN BY: SLR

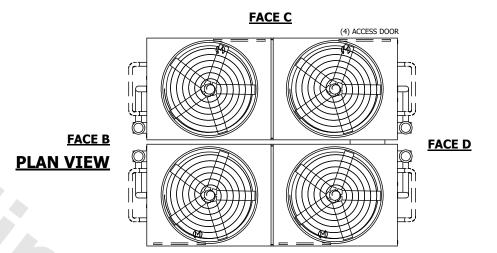
NO. OF SHIPPING SECTIONS

NOTES:

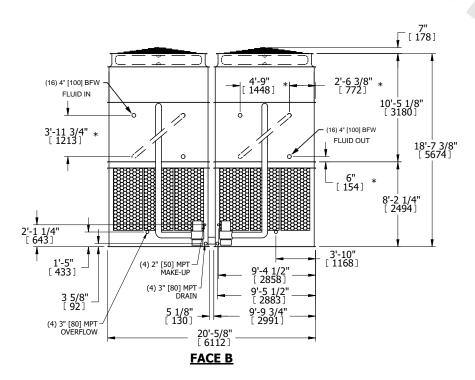
SHIPPING

WEIGHT

- 1. (M)- FAN MOTOR LOCATION
- 2. HEAVIEST SECTION IS UPPER SECTION
- 3. MPT DENOTES MALE PIPE THREAD
 FPT DENOTES FEMALE PIPE THREAD
 BFW DENOTES BEVELED FOR WELDING
 GVD DENOTES GROOVED
 FLG DENOTES FLANGE
 PE DENOTES PLAIN END
- 4. +UNIT WEIGHT DOES NOT INCLUDE ACCESSORIES (SEE ACCESSORY DRAWINGS)
- 5. MAKE-UP WATÈR PRESSURE 20 psi MIN [137 kPa], 50 psi MAX [344 kPa] 6. *-APPROXIMATE DIMENSIONS DO NOT USE
- 6. *-APPROXIMATE DÍMENSIONS DO NOT ÚSE FOR PRE-FABRICATION OF CONNECTING PIPING
- SERIES FLOW PIPING AND AUX. CROSSOVER DRAIN BY OTHERS.
- 8. 3/4" [19mm] DIA. MOUNTING HOLES. REFER TO RECOMMENDED STEEL SUPPORT DRAWING.
- 9. DIMENSIONS LISTED AS FOLLOWS: ENGLISH FT-IN METRIC [mm]



FACE A

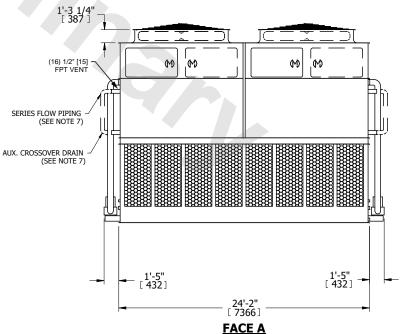


OPERATING

WEIGHT

128760 lbs+ [58405] kg+

90860 lbs+ [41215] kg+



20010 lbs+ [9080] kg+

HEAVIEST SECTION

WEIGHT