UNIT	CONDENSER	
MODEL #	LSC-400E	SCALE NTS



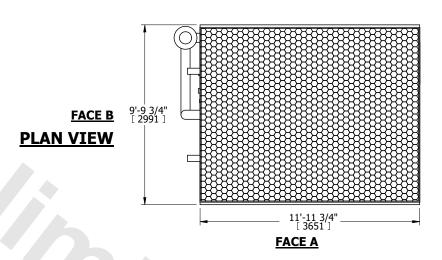
DWG. # WLETM1208-DRD-ST REV. SERIAL # DATE 8/21/2025

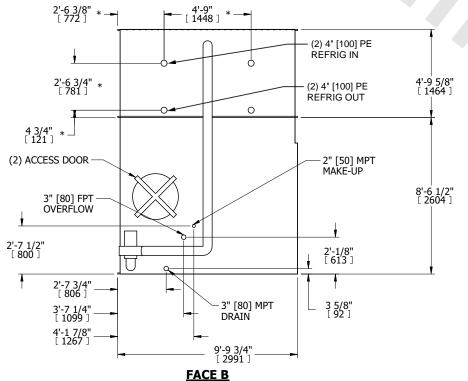
FACE D

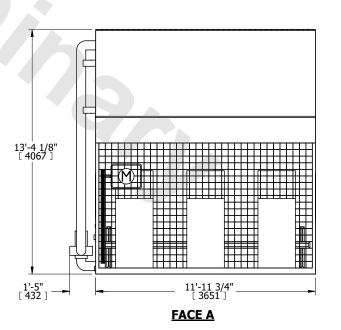
NOTES

- 1. (M)- FAN MOTOR LOCATION
- 2. HÉAVIEST SECTION IS COIL SECTION
- 3. MPT DENOTES MALE PIPE THREAD FPT DENOTES FEMALE PIPE THREAD BFW DENOTES BEVELED FOR WELDING GVD DENOTES GRANCED
 - FLG DENOTES FLANGE
 PE DENOTES PLAIN END
- 4. +UNIT WEIGHT DOES NOT INCLUDE ACCESSORIES (SEE ACCESSORY DRAWINGS)
- 5. 3/4" [19mm] DIA. MOUNTING HOLES. REFER TÓ RECOMMENDED STEEL SUPPORT DRAWING
- 6. DIMENSIONS LISTED AS FOLLOWS: ENGLISH FT IN [METRIC] [mm]
- 7. * APPROXIMATE DIMENSIONS DO NOT USE FOR PRE-FABRICATION OF CONNECTING PIPING
- 8. MAKE-UP WATER PRESSURE 20 psi [137 kPa] MIN, 50 psi [344 kPa] MAX

FACE C







SHIPPING WEIGHT 14690 lbs+ [6665] kg+ OPERATING WEIGHT

19670 lbs+ [8925] kg+

HEAVIEST SECTION WEIGHT 9800 lbs+ [4450] kg+

NO. OF SHIPPING SECTIONS

DRAWN BY: