UNIT	CONDENSER	
MODEL #	eco-ATC-373A	SCALE NTS



DWG. # REV. EGTM1204-DRC-ST DATE 7/24/2025 SERIAL #

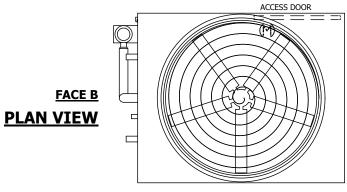
NOTES:

- 1. (M)- FAN MOTOR LOCATION
- 2. HÉAVIEST SECTION IS UPPER SECTION
- 3. MPT DENOTES MALE PIPE THREAD FPT DENOTES FEMALE PIPE THREAD BFW DENOTES BEVELED FOR WELDING **GVD DENOTES GROOVED** FLG DENOTES FLANGE PE DENOTES PLAIN END
- 4. +UNIT WEIGHT DOES NOT INCLUDE ACCESSORIES (SEE ACCESSORY DRAWINGS)
- 5. MAKE-UP WATER PRESSURE 20 psi MIN [137 kPa], 50 psi MAX [344 kPa]
- 6. *-APPROXIMATE DIMENSIONS DO NOT USE FOR PRE-FABRICATION OF CONNECTING
- 7. 3/4" [19mm] DIA. MOUNTING HOLES. REFER TO RECOMMENDED STEEL SUPPORT DRAWING.
- 8. DIMENSIONS LISTED AS FOLLOWS:

ENGLISH FT-IN METRIC [mm]

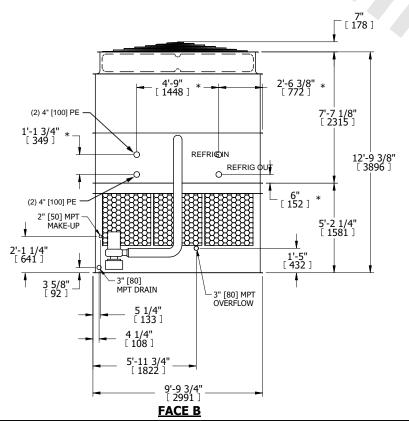


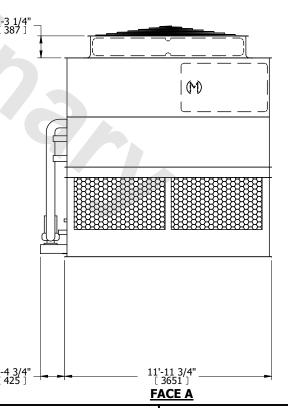
FACE C



FACE D

FACE A





SHIPPING WEIGHT

12400 lbs+ [5625] kg+

OPERATING WEIGHT

18120 lbs+ [8220] kg+

HEAVIEST SECTION WEIGHT

9850 lbs+ [4470] kg+

NO. OF SHIPPING SECTIONS

DRAWN BY: SLR