UNIT	CONDENSER	
MODEL #	eco-ATC-1510A	SCALE NTS

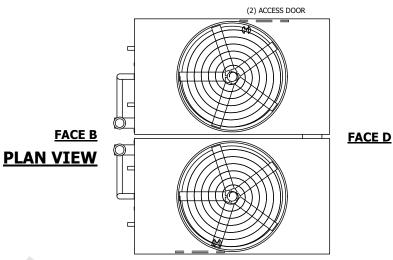
EVAPCO, INC. EVAPCO

DWG. # WB3242006-DRC-ST REV. SERIAL # DATE 7/9/2025

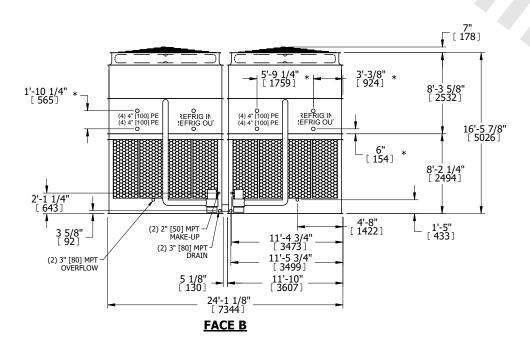
NOTES:

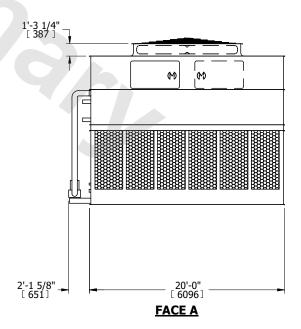
- 1. (M)- FAN MOTOR LOCATION
- 2. HÉAVIEST SECTION IS UPPER SECTION
- 3. MPT DENOTES MALE PIPE THREAD
 FPT DENOTES FEMALE PIPE THREAD
 BFW DENOTES BEVELED FOR WELDING
 GVD DENOTES GROOVED
 FLG DENOTES FLANGE
 PE DENOTES PLAIN END
- 4. +UNIT WEIGHT DOES NOT INCLUDE ACCESSORIES (SEE ACCESSORY DRAWINGS)
- 5. MAKE-UP WATER PRESSURE 20 psi MIN [137 kPa], 50 psi MAX [344 kPa]
- 6. *-APPROXIMATE DIMENSIONS DO NOT USE FOR PRE-FABRICATION OF CONNECTING PIPING
- 7. 3/4" [19mm] DIA. MOUNTING HOLES. REFER TO RECOMMENDED STEEL SUPPORT DRAWING.
- 8. DIMENSIONS LISTED AS FOLLOWS: ENGLISH FT-IN METRIC [mm]

FACE C









SHIPPING WEIGHT 54160 lbs+ [24570] kg+ OPERATING WEIGHT

76520 lbs+ [34710] kg+

HEAVIEST SECTION WEIGHT

22570 lbs+ [10240] kg+

NO. OF SHIPPING SECTIONS

DRAWN BY: SLR