UNIT **CONDENSER** MODEL # SCALE NTS eco-ATC-594A

EVAPCO, INC. Evapco

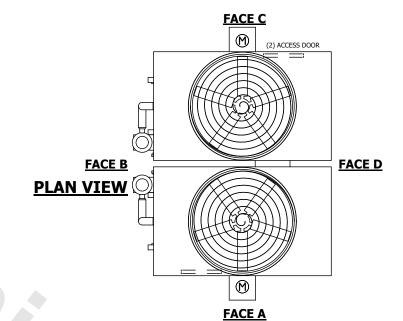


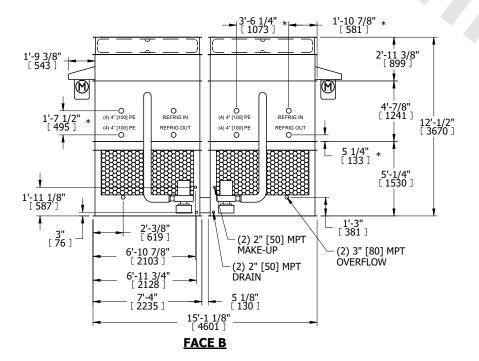
DWG. # REV. CW4C141206-DRA-ST

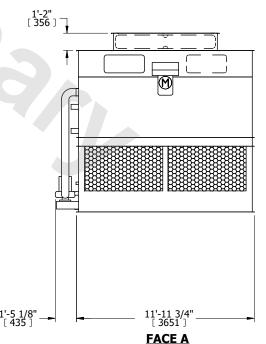
DATE 7/19/2025 SERIAL #

## NOTES:

- 1. (M)- FAN MOTOR LOCATION
- 2. HEAVIEST SECTION IS FAN/CASING SECTION
- 3. MPT DENOTES MALE PIPE THREAD FPT DENOTES FEMALE PIPE THREAD BFW DENOTES BEVELED FOR WELDING **GVD DENOTES GROOVED** FLG DENOTES FLANGE PE DENOTES PLAIN END
- 4. +UNIT WEIGHT DOES NOT INCLUDE ACCESSORIES (SEE ACCESSORY DRAWINGS)
- 5. MAKE-UP WATER PRESSURE 20 psi MIN [137 kPa], 50 psi MAX [344 kPa]
- 6. \*-APPROXIMATE DIMENSIONS DO NOT USE FOR PRE-FABRICATION OF CONNECTING
- 7. 3/4" [19mm] DIA. MOUNTING HOLES. REFER TO RECOMMENDED STEEL SUPPORT DRAWING.
- 8. DIMENSIONS LISTED AS FOLLOWS: **ENGLISH FT-IN** METRIC [mm]







NO. OF SHIPPING SECTIONS DRAWN BY:

**SHIPPING** 30420 lbs+ [13800] kg+ WEIGHT

OPERATING WEIGHT

33030 lbs+ [14985] kg+

HEAVIEST SECTION WEIGHT

11580 lbs+ [5255] kg+

TAM