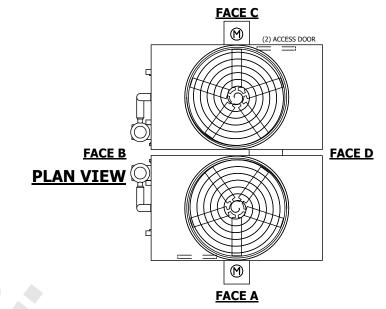
UNIT	CONDENSER	
MODEL #	eco-ATC-676A	SCALE NTS

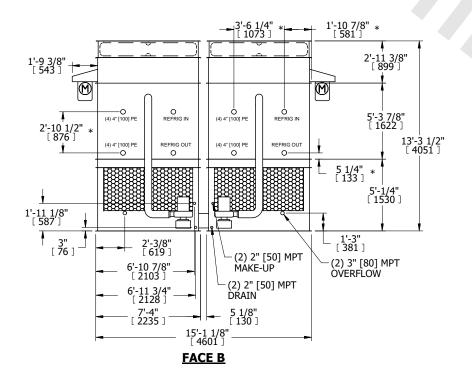
EVAPCO, INC. Evaped

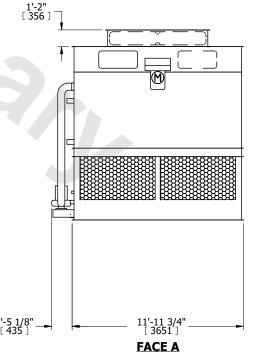
DWG. # CW4C141210-DRA-ST REV.
SERIAL # DATE 7/17/2025

NOTES

- 1. (M)- FAN MOTOR LOCATION
- 2. HEAVIEST SECTION IS FAN/CASING SECTION
- 3. MPT DENOTES MALE PIPE THREAD
 FPT DENOTES FEMALE PIPE THREAD
 BFW DENOTES BEVELED FOR WELDING
 GVD DENOTES GROOVED
 FLG DENOTES FLANGE
 PE DENOTES PLAIN END
- 4. +UNIT WEIGHT DOES NOT INCLUDE ACCESSORIES (SEE ACCESSORY DRAWINGS)
- 5. MAKE-UP WATER PRESSURE 20 psi MIN [137 kPa], 50 psi MAX [344 kPa]
- 6. *-APPROXIMATE DIMENSIONS DO NOT USE FOR PRE-FABRICATION OF CONNECTING PIPING
- 7. 3/4" [19mm] DIA. MOUNTING HOLES. REFER TO RECOMMENDED STEEL SUPPORT DRAWING.
- 8. DIMENSIONS LISTED AS FOLLOWS: ENGLISH FT-IN METRIC [mm]







SHIPPING WEIGHT

38460 lbs+ [17450] kg+

OPERATING WEIGHT

41300 lbs+ [18735] kg+

HEAVIEST SECTION WEIGHT

15600 lbs+ [7080] kg+

NO. OF SHIPPING SECTIONS

DRAWN BY:

TAM