UNIT	CONDENSER			
MODEL#	eco-ATC-446A	SCALE	NTS	

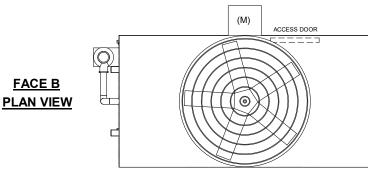
EVAPCO, INC. Evapeo

DWG.#	CW4C071412-DRA-ST	REV	-
SERIAL#		DATE:	7/28/2025

NOTES

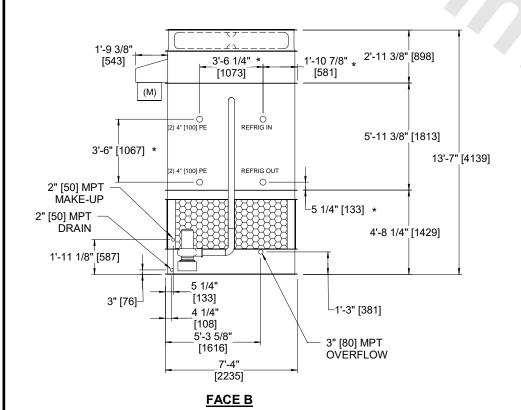
- 1. (M)- FAN MOTOR LOCATION
- 2. HEAVIEST SECTION IS FAN/CASING SECTION
- 3. MPT DENOTES MALE PIPE THREAD
 FPT DENOTES FEMALE PIPE THREAD
 BFW DENOTES BEVELED FOR WELDING
 GVD DENOTES GROOVED
 FLG DENOTES FLANGE
 PE DENOTES PLAIN END
- 4. +UNIT WEIGHT DOES NOT INCLUDE ACCESSORIES (SEE ACCESSORY DRAWINGS)
- 5. MAKE-UP WATER PRESSURE 20 psi MIN [137 kPa], 50 psi MAX [344 kPa]
- 6. *-APPROXIMATE DIMENSIONS DO NOT USE FOR PRE-FABRICATION OF CONNECTING PIPING
- 7. 3/4" [19mm] DIA. MOUNTING HOLES. REFER TO RECOMMENDED STEEL SUPPORT DRAWING.
- 8. DIMENSIONS LISTED AS FOLLOWS: ENGLISH FT-IN METRIC [mm]

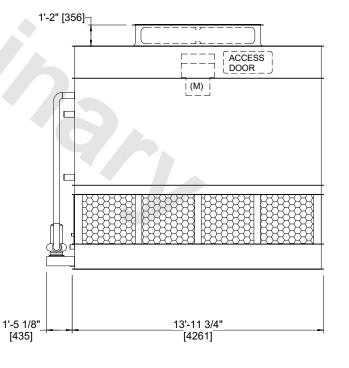
FACE C



FACE D

FACE A





FACE A

SHIPPING WEIGHT 19360 lbs+ [8785] kg+

OPERATING WEIGHT 21950 lbs+ [9960] kg+

HEAVIEST SECTION WEIGHT 17170 lbs+ [7790] kg+

NO. OF SHIPPING SECTIONS

DRAWN BY:

JLG