UNIT	CONDENSER		
MODEL#	eco-ATC-307A	SCALE	NTS

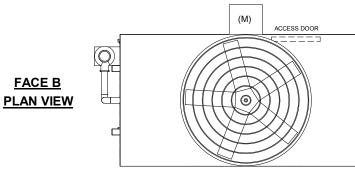
EVAPCO, INC. Evapeo

DWG.#	CW4C071406-DRA-ST	REV	-	
SERIAL#		DATE:		
			7/20/2025	

NOTES

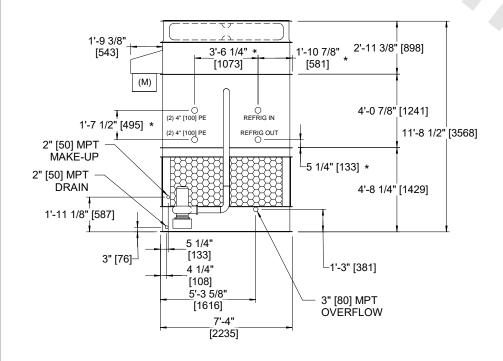
- 1. (M)- FAN MOTOR LOCATION
- 2. HEAVIEST SECTION IS FAN/CASING SECTION
- 3. MPT DENOTES MALE PIPE THREAD
 FPT DENOTES FEMALE PIPE THREAD
 BFW DENOTES BEVELED FOR WELDING
 GVD DENOTES GROOVED
 FLG DENOTES FLANGE
 PE DENOTES PLAIN END
- 4. +UNIT WEIGHT DOES NOT INCLUDE ACCESSORIES (SEE ACCESSORY DRAWINGS)
- 5. MAKE-UP WATER PRESSURE 20 psi MIN [137 kPa], 50 psi MAX [344 kPa]
- 6. *-APPROXIMATE DIMENSIONS DO NOT USE FOR PRE-FABRICATION OF CONNECTING PIPING
- 7. 3/4" [19mm] DIA. MOUNTING HOLES. REFER TO RECOMMENDED STEEL SUPPORT DRAWING.
- 8. DIMENSIONS LISTED AS FOLLOWS: ENGLISH FT-IN METRIC [mm]

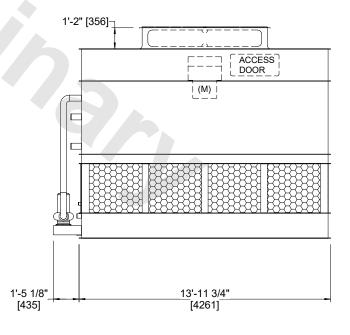
FACE C



FACE D

FACE A





FACE A

SHIPPING WEIGHT 12490 lbs+ [5670] kg+

OPERATING WEIGHT

FACE B

14880 lbs+ [6750] kg+

HEAVIEST SECTION WEIGHT

10300 lbs+ [4675] kg+

NO. OF SHIPPING SECTIONS

DRAWN BY:

JLG