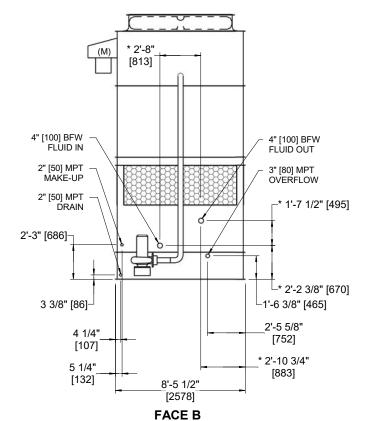
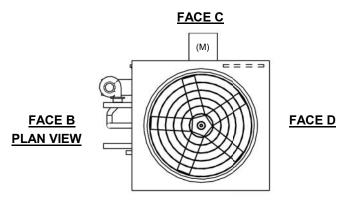
CLOSED CIRCUIT COOLER MODEL# ESW4 9-43J9-LP NTS NOTES: 1. (M)- FAN MOTOR LOCATION 2. HÉAVIEST SECTION IS COIL SECTION

EVAPCO, INC. Evapeo

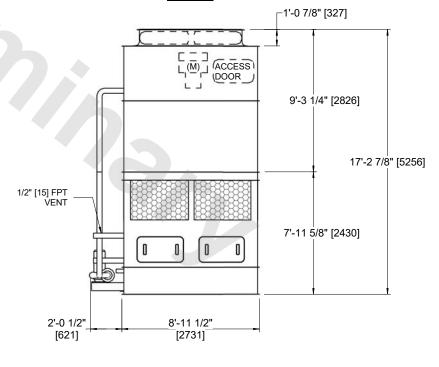
WX409094806P-DRA-ST SERIAL# DATE: 9/2/2025

- 3. MPT DENOTES MALE PIPE THREAD FPT DENOTES FEMALE PIPE THREAD BFW DENOTES BEVELED FOR WELDING **GVD DENOTES GROOVED** FLG DENOTES FLANGE
- 4. +UNIT WEIGHT DOES NOT INCLUDE ACCESSORIES (SEE ACCESSORY DRAWINGS)
- 5. 3/4" [19MM] DIA. MOUNTING HOLES. REFER TO RECOMMENDED STEEL SUPPORT DRAWING
- 6. MAKE-UP WATER PRESSURE 20 psi MIN [137 kPa], 50 psi MAX [344 kPa]
- 7. DIMENSIONS LISTED AS FOLLOWS: **ENGLISH FT-IN** [METRIC] [mm]
- 8. * APPROXIMATE DIMENSIONS DO NOT USE FOR PRE-FABRICATION OF CONNECTING PIPING





FACE A



FACE A

SHIPPING 10440 lbs+ [4740] kg+ WEIGHT

OPERATING WEIGHT

14600 lbs+ [6625] kg+

HEAVIEST SECTION WEIGHT

7000 lbs+ [3175] kg+

NO. OF SHIPPING SECTIONS

DRAWN BY:

AWT