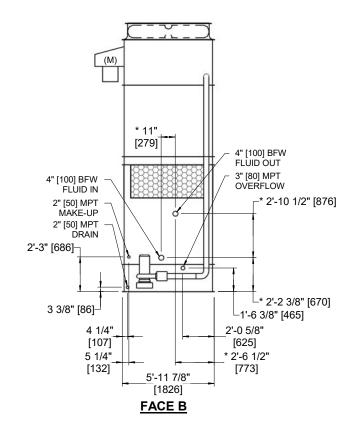
CLOSED CIRCUIT COOLER MODEL# ESW4 9-45G6-LP NTS

EVAPCO, INC. Evapeo

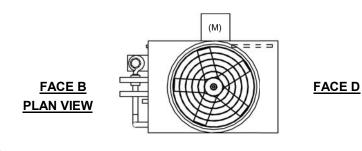
WX409064810P-DRA-ST SERIAL# 8/26/2025

## NOTES:

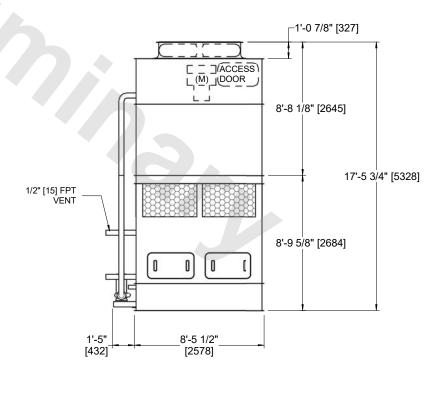
- 1. (M)- FAN MOTOR LOCATION
- 2. HÉAVIEST SECTION IS COIL SECTION
- 3. MPT DENOTES MALE PIPE THREAD FPT DENOTES FEMALE PIPE THREAD BFW DENOTES BEVELED FOR WELDING **GVD DENOTES GROOVED** FLG DENOTES FLANGE
- 4. +UNIT WEIGHT DOES NOT INCLUDE ACCESSORIES (SEE ACCESSORY DRAWINGS)
- 5. 3/4" [19MM] DIA. MOUNTING HOLES. REFER TO RECOMMENDED STEEL SUPPORT DRAWING
- 6. MAKE-UP WATER PRESSURE 20 psi MIN [137 kPa], 50 psi MAX [344 kPa]
- 7. DIMENSIONS LISTED AS FOLLOWS: **ENGLISH FT-IN** [METRIC] [mm]
- 8. \* APPROXIMATE DIMENSIONS DO NOT USE FOR PRE-FABRICATION OF CONNECTING PIPING



## **FACE C**



## **FACE A**



**FACE A** 

NO. OF SHIPPING SECTIONS DRAWN BY: OPERATING SHIPPING 8600 lbs+ [3905] kg+ 11880 lbs+ [5390] kg+ HEAVIEST SECTION 6180 lbs+ [2805] kg+ **AWT** WEIGHT WEIGHT WEIGHT