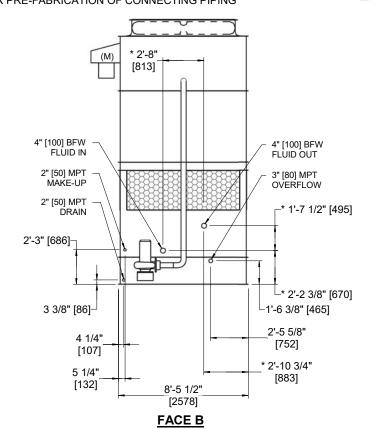
CLOSED CIRCUIT COOLER MODEL# ESW4 9-43G9-LP NTS NOTES: 1. (M)- FAN MOTOR LOCATION 2. HÉAVIEST SECTION IS COIL SECTION

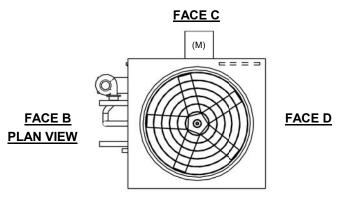
EVAPCO, INC. Evapeo



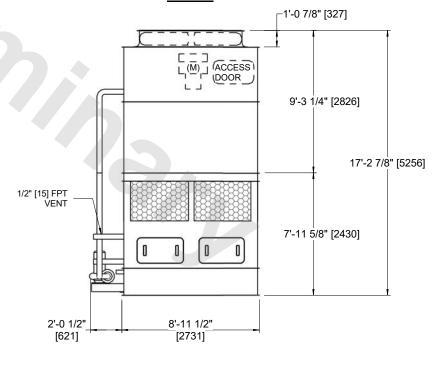
WX409094806P-DRA-ST SERIAL# DATE: 9/5/2025

- 3. MPT DENOTES MALE PIPE THREAD FPT DENOTES FEMALE PIPE THREAD BFW DENOTES BEVELED FOR WELDING **GVD DENOTES GROOVED** FLG DENOTES FLANGE
- 4. +UNIT WEIGHT DOES NOT INCLUDE ACCESSORIES (SEE ACCESSORY DRAWINGS)
- 5. 3/4" [19MM] DIA. MOUNTING HOLES. REFER TO RECOMMENDED STEEL SUPPORT DRAWING
- 6. MAKE-UP WATER PRESSURE 20 psi MIN [137 kPa], 50 psi MAX [344 kPa]
- 7. DIMENSIONS LISTED AS FOLLOWS: **ENGLISH FT-IN**
- [METRIC] [mm] 8. \* - APPROXIMATE DIMENSIONS DO NOT USE FOR PRE-FABRICATION OF CONNECTING PIPING





## **FACE A**



**FACE A** 

NO. OF SHIPPING SECTIONS DRAWN BY: SHIPPING OPERATING 14460 lbs+ [6560] kg+ 7000 lbs+ [3175] kg+ 10300 lbs+ [4675] kg+ HEAVIEST SECTION **AWT** WEIGHT WEIGHT WEIGHT