| UNIT    | COOLING TOWER |           |
|---------|---------------|-----------|
| MODEL # | AT 112-4O18   | SCALE NTS |

EVAPCO, INC. Evapco



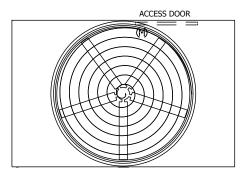
DWG. # REV. T3121848-DRD-ST DATE 8/17/2025 SERIAL #

## NOTES:

- 1. (M)- FAN MOTOR LOCATION
- 2. HÉAVIEST SECTION IS UPPER SECTION
- 3. MPT DENOTES MALE PIPE THREAD FPT DENOTES FEMALE PIPE THREAD BFW DENOTES BEVELED FOR WELDING **GVD DENOTES GROOVED** FLG DENOTES FLANGE
- 4. +UNIT WEIGHT DOES NOT INCLUDE ACCESSORIES (SEE ACCESSORY DRAWINGS)
- 5. MAKE-UP WATER PRESSURE 20 psi MIN [137 kPa], 50 psi MAX [344 kPa]
- 6. 3/4" [19MM] DIA. MOUNTING HOLES. REFER TO RECOMMENDED STEEL SUPPORT
- 7. DIMENSIONS LISTED AS FOLLOWS: **ENGLISH FT-IN** [METRIC] [mm]

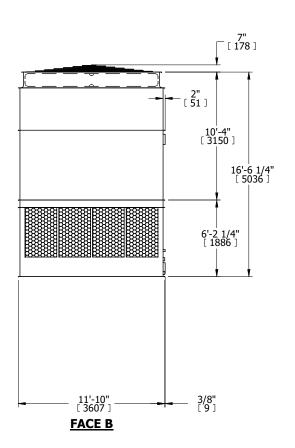
## **FACE C**

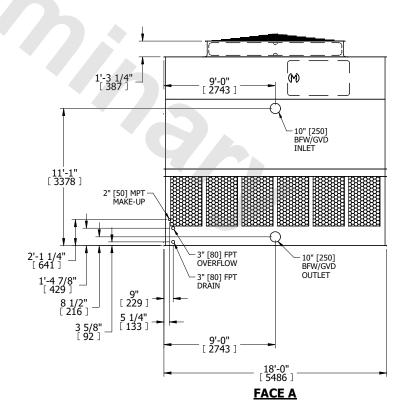
**FACE B PLAN VIEW** 



**FACE D** 

**FACE A** 





DRAWN BY: KDS SHIPPING NO. OF SHIPPING SECTIONS OPERATING HEAVIEST SECTION 12660 lbs+ [5745] kg+ 21930 lbs+ [9950] kg+ 8760 lbs+ [3975] kg+ WEIGHT WEIGHT WEIGHT