UNIT COOLING TOWER		WER
MODEL #	AT 19-2K14	SCALE NTS

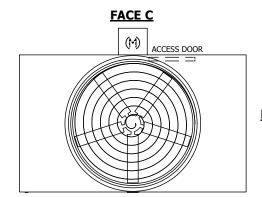
EVAPCO, INC. Evapeo

DWG. # T3091424-DRE-ST REV.
SERIAL # DATE 9/11/2025

NOTES:

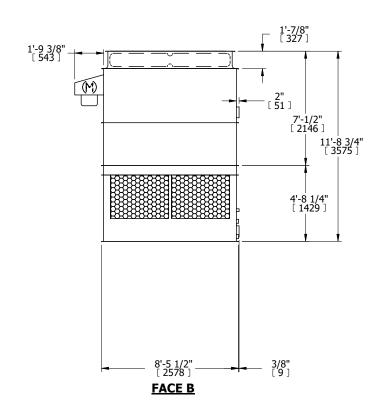
- 1. (M)- FAN MOTOR LOCATION
- 2. HÉAVIEST SECTION IS UPPER SECTION
- 3. MPT DENOTES MALE PIPE THREAD FPT DENOTES FEMALE PIPE THREAD BFW DENOTES BEVELED FOR WELDING GVD DENOTES GROOVED FLG DENOTES FLANGE
- 4. +UNIT WEIGHT DOES NOT INCLUDE ACCESSORIES (SEE ACCESSORY DRAWINGS)
- 5. MAKE-UP WATER PRESSURE 20 psi MIN [137 kPa], 50 psi MAX [344 kPa]
- 6. 3/4" [19MM] DIA. MOUNTING HOLES. REFER TO RECOMENDED STEEL SUPPORT DRAWING.
- 7. DIMENSIONS LISTED AS FOLLOWS: ENGLISH FT-IN [METRIC] [mm]

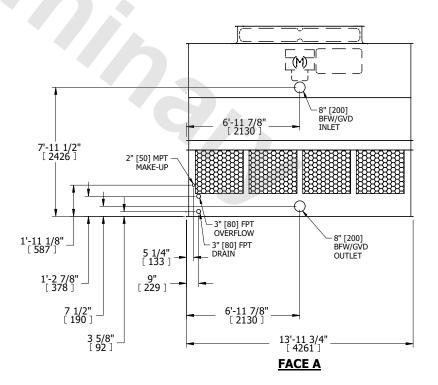




FACE D

FACE A





SHIPPING WEIGHT 5880 lbs+ [2670] kg+ OPERATING WEIGHT 10390 lbs+ [4715] kg+ HEAVIEST SECTION WEIGHT 3830 lbs+ [1740] kg+ NO. OF SHIPPING SECTIONS 2 DRAWN BY: JLG