UNIT COOLING TOWER			
MODEL #	AT 29-4K24	SCALE NTS	

EVAPCO, INC. Evapeo

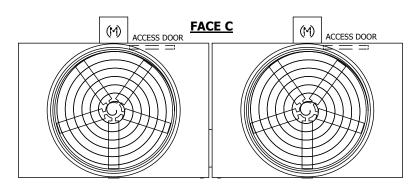
DWG. #	T3092448-DRD-ST	REV.	-
SERIAL #		DATE	9/1/2025

NOTES:

- 1. (M)- FAN MOTOR LOCATION
- 2. HÉAVIEST SECTION IS UPPER SECTION
- 3. MPT DENOTES MALE PIPE THREAD FPT DENOTES FEMALE PIPE THREAD BFW DENOTES BEVELED FOR WELDING GVD DENOTES GROOVED FLG DENOTES FLANGE
- 4. +UNIT WEIGHT DOES NOT INCLUDE ACCESSORIES (SEE ACCESSORY DRAWINGS)
- 5. MAKE-UP WATÈR PRESSURE 20 psi MIN [137 kPa], 50 psi MAX [344 kPa]
- 6. 3/4" [19MM] DIA. MOUNTING HOLES. REFER TO RECOMENDED STEEL SUPPORT DRAWING.
- 7. DIMENSIONS LISTED AS FOLLOWS:

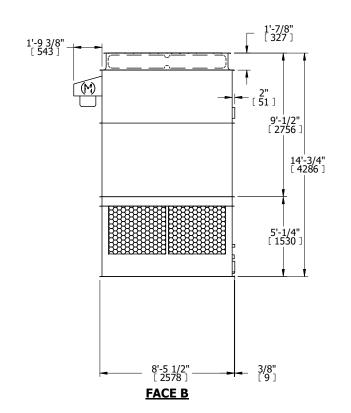
ENGLISH FT-IN [METRIC] [mm]

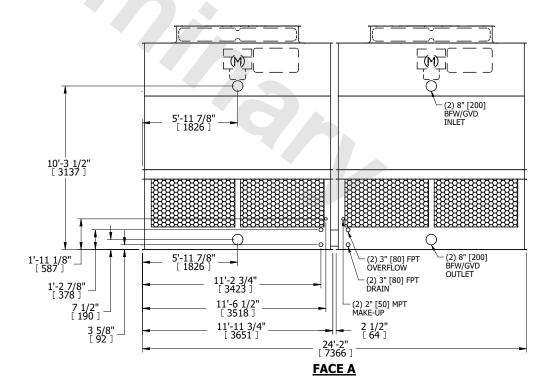




FACE D

FACE A





SHIPPING WEIGHT 12380 lbs+ [5620] kg+ OPERATING WEIGHT 20100 lbs+ [9120] kg+ HEAVIEST SECTION WEIGHT 4330 lbs+ [1965] kg+ NO. OF SHIPPING SECTIONS 4 DRAWN BY: JLG