UNIT	T COOLING TOWER		
MODEL #	AT 212-3O36	SCALE NTS	

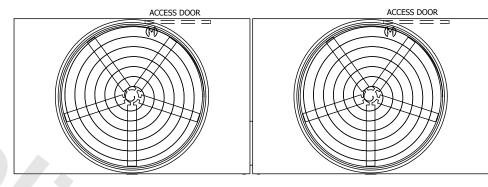
EVAPCO, INC. Evapeo

DWG. # T3122C36-DRD-ST REV. SERIAL # DATE 8/24/2025

NOTES:

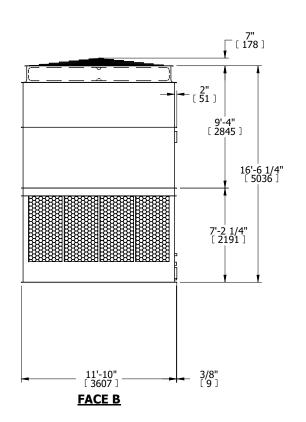
- 1. (M)- FAN MOTOR LOCATION
- 2. HÉAVIEST SECTION IS UPPER SECTION
- 3. MPT DENOTES MALE PIPE THREAD
 FPT DENOTES FEMALE PIPE THREAD
 BFW DENOTES BEVELED FOR WELDING
 GVD DENOTES GROOVED
 FLG DENOTES FLANGE
- 4. +UNIT WEIGHT DOES NOT INCLUDE ACCESSORIES (SEE ACCESSORY DRAWINGS)
- 5. MAKE-UP WATÈR PRESSURE 20 psi MIN [137 kPa], 50 psi MAX [344 kPa]
- 6. 3/4" [19MM] DIA. MOUNTING HOLES. REFER TO RECOMMENDED STEEL SUPPORT DRAWING
- 7. DIMENSIONS LISTED AS FOLLOWS: ENGLISH FT-IN [METRIC] [mm]

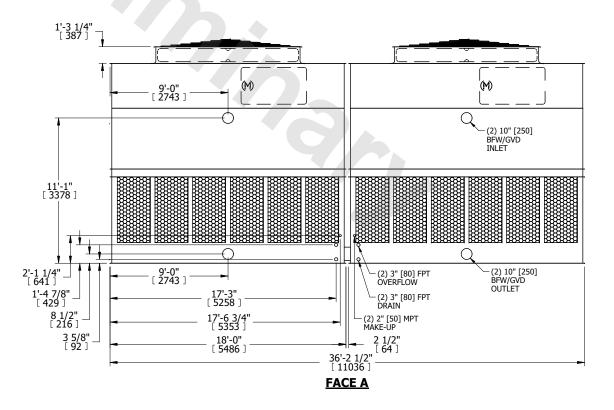
FACE C



FACE D

FACE A





SHIPPING WEIGHT 24100 lbs+ [10935] kg+ OPERATING WEIGHT

42640 lbs+ [19345] kg+

FACE B

PLAN VIEW

HEAVIEST SECTION WEIGHT

8020 lbs+ [3640] kg+

NO. OF SHIPPING SECTIONS

DRAWN BY: KDS