UNIT	COOLING TOWER	
MODEL #	AT 312-2K36	SCALE NTS

EVAPCO, INC. Evapeo

FACE B

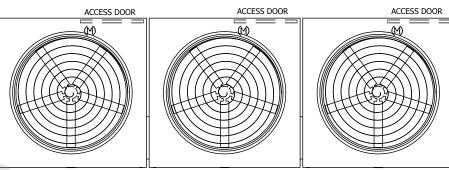
PLAN VIEW

DWG. # REV. T3123C24-DRF-ST DATE 9/8/2025 SERIAL #

NOTES:

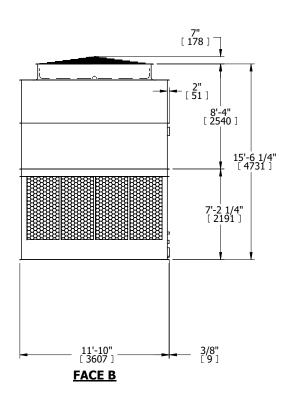
- 1. (M)- FAN MOTOR LOCATION
- 2. HÉAVIEST SECTION IS UPPER SECTION
- 3. MPT DENOTES MALE PIPE THREAD FPT DENOTES FEMALE PIPE THREAD BFW DENOTES BEVELED FOR WELDING **GVD DENOTES GROOVED** FLG DENOTES FLANGE
- 4. +UNIT WEIGHT DOES NOT INCLUDE ACCESSORIES (SEE ACCESSORY DRAWINGS)
- 5. MAKE-UP WATER PRESSURE 20 psi MIN [137 kPa], 50 psi MAX [344 kPa]
- 6. 3/4" [19MM] DIA. MOUNTING HOLES. REFER TO RECOMENDED STEEL SUPPORT DRAWING.
- 7. DIMENSIONS LISTED AS FOLLOWS: **ENGLISH FT-IN** [METRIC] mm

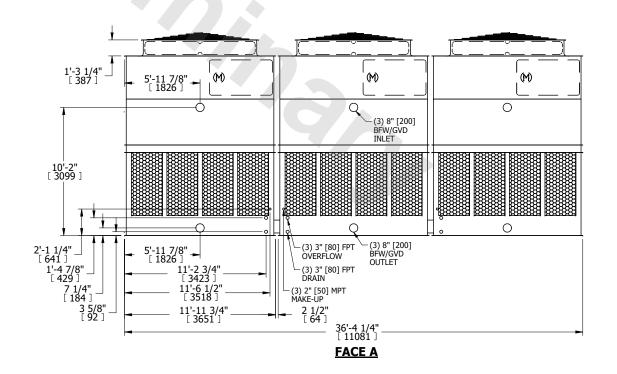
FACE C



FACE D

FACE A





SHIPPING 23190 lbs+ [10520] kg+ WEIGHT

OPERATING WEIGHT

41820 lbs+ [18970] kg+

HEAVIEST SECTION WEIGHT

5050 lbs+ [2295] kg+

NO. OF SHIPPING SECTIONS

DRAWN BY: BLL