UNIT	INIT COOLING TOWER	
MODEL #	AT 312-3M42	SCALE NTS

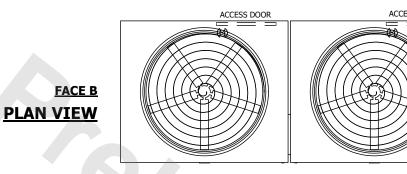
EVAPCO, INC. Evapeo

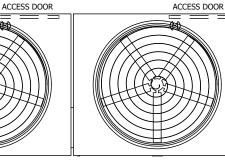
DWG. # T3124236-DRD-ST REV. SERIAL # DATE 8/31/2025

NOTES:

- 1. (M)- FAN MOTOR LOCATION
- 2. HÉAVIEST SECTION IS UPPER SECTION
- 3. MPT DENOTES MALE PIPE THREAD
 FPT DENOTES FEMALE PIPE THREAD
 BFW DENOTES BEVELED FOR WELDING
 GVD DENOTES GROOVED
 FLG DENOTES FLANGE
- 4. +UNIT WEIGHT DOES NOT INCLUDE ACCESSORIES (SEE ACCESSORY DRAWINGS)
- 5. MAKE-UP WATER PRESSURE 20 psi MIN [137 kPa], 50 psi MAX [344 kPa]
- 6. 3/4" [19MM] DIA. MOUNTING HOLES. REFER TO RECOMMENDED STEEL SUPPORT DRAWING
- 7. DIMENSIONS LISTED AS FOLLOWS: ENGLISH FT-IN [METRIC] [mm]

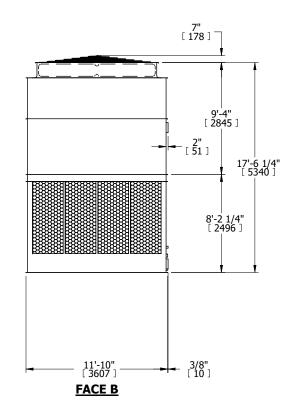
FACE C

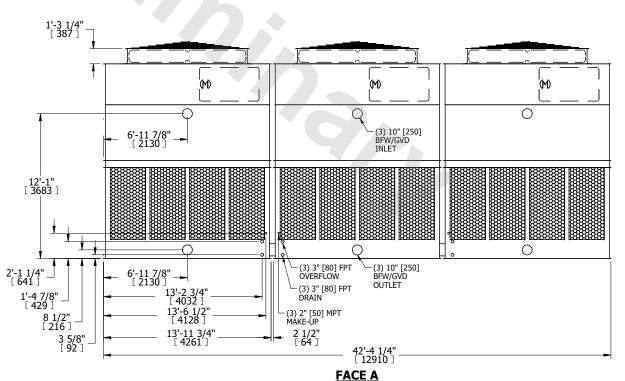




FACE D

FACE A





SHIPPING WEIGHT 28320 lbs+ [12850] kg+ OPERATING WEIGHT

50310 lbs+ [22825] kg+

HEAVIEST SECTION WEIGHT

6280 lbs+ [2850] kg+

NO. OF SHIPPING SECTIONS

DRAWN BY: KDS