UNIT	COOLING TOWER	
MODEL #	AT 110-3K18	SCALE NTS

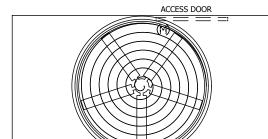
EVAPCO, INC. Evapeo

DWG. # T3TM1836-DRD-ST REV. SERIAL # DATE 8/7/2025

NOTES:

- 1. (M)- FAN MOTOR LOCATION
- 2. HEAVIEST SECTION IS UPPER SECTION
- 3. MPT DENOTES MALE PIPE THREAD FPT DENOTES FEMALE PIPE THREAD BFW DENOTES BEVELED FOR WELDING GVD DENOTES GROOVED FLG DENOTES FLANGE
- 4. +UNIT WEIGHT DOES NOT INCLUDE ACCESSORIES (SEE ACCESSORY DRAWINGS)
- 5. MAKE-UP WATER PRESSURE 20 psi MIN [137 kPa], 50 psi MAX [344 kPa]
- 6. 3/4" [19MM] DIA. MOUNTING HOLES. REFER TO RECOMENDED STEEL SUPPORT DRAWING.
- 7. DIMENSIONS LISTED AS FOLLOWS: ENGLISH FT-IN [METRIC] [mm]



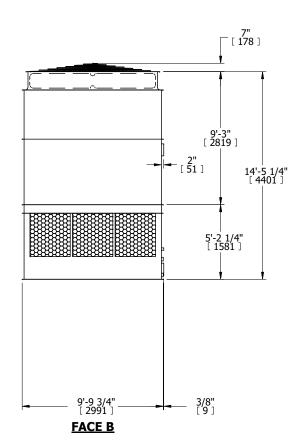


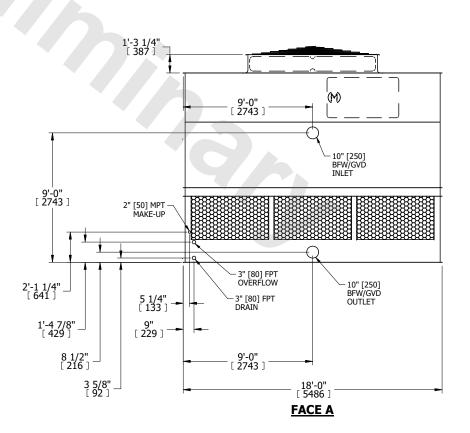
FACE D

FACE B

PLAN VIEW

FACE A





SHIPPING WEIGHT

10000 lbs+ [4540] kg+

OPERATING WEIGHT

17600 lbs+ [7985] kg+

HEAVIEST SECTION WEIGHT

6450 lbs+ [2930] kg+

NO. OF SHIPPING SECTIONS

DRAWN BY: JLG