UNIT COOLING TOWER		VER
MODEL #	AT 210-2M24	SCALE NTS

EVAPCO, INC. Evapeo

FACE B

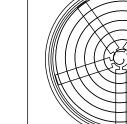
PLAN VIEW

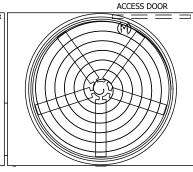
DWG. # T3TM2424-DRD-ST REV. SERIAL # DATE 9/3/2025

NOTES:

- 1. (M)- FAN MOTOR LOCATION
- 2. HÉAVIEST SECTION IS UPPER SECTION
- 3. MPT DENOTES MALE PIPE THREAD FPT DENOTES FEMALE PIPE THREAD BFW DENOTES BEVELED FOR WELDING GVD DENOTES GROOVED FLG DENOTES FLANGE
- 4. +UNIT WEIGHT DOES NOT INCLUDE ACCESSORIES (SEE ACCESSORY DRAWINGS)
- 5. MAKE-UP WATER PRESSURE 20 psi MIN [137 kPa], 50 psi MAX [344 kPa]
- 6. 3/4" [19MM] DIA. MOUNTING HOLES. REFER TO RECOMENDED STEEL SUPPORT DRAWING.
- 7. DIMENSIONS LISTED AS FOLLOWS: ENGLISH FT-IN [METRIC] [mm]

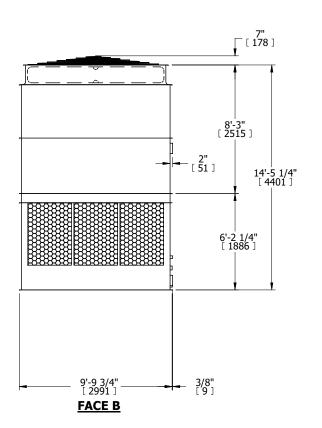


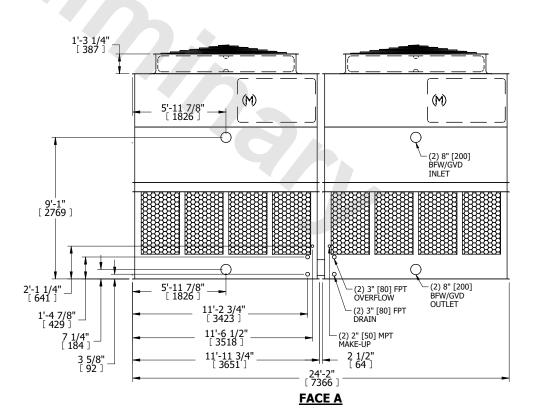




FACE D

FACE A





OPERATING WEIGHT

23740 lbs+ [10770] kg+

HEAVIEST SECTION WEIGHT

4470 lbs+ [2030] kg+

NO. OF SHIPPING SECTIONS

DRAWN BY: JLG