UNIT	COOLING TOWER	
MODEL #	AT 210-2K36	SCALE NTS

EVAPCO, INC. Evapeo

DWG. # T3TM2C24-DRD-ST REV. SERIAL # DATE 9/7/2025

DRAWN BY: KDS

NO. OF SHIPPING SECTIONS

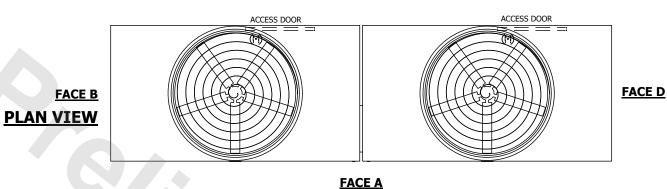
NOTES:

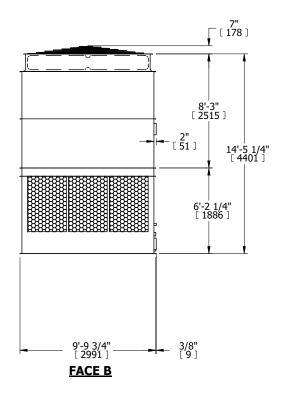
SHIPPING

WEIGHT

- 1. (M)- FAN MOTOR LOCATION
- 2. HÉAVIEST SECTION IS UPPER SECTION
- 3. MPT DENOTES MALE PIPE THREAD FPT DENOTES FEMALE PIPE THREAD BFW DENOTES BEVELED FOR WELDING GVD DENOTES GROOVED FLG DENOTES FLANGE
- 4. +UNIT WEIGHT DOES NOT INCLUDE ACCESSORIES (SEE ACCESSORY DRAWINGS)
- 5. MAKE-UP WATÈR PRESSURE 20 psi MIN [137 kPa], 50 psi MAX [344 kPa]
- 6. 3/4" [19MM] DIA. MOUNTING HOLES. REFER TO RECOMMENDED STEEL SUPPORT DRAWING
- 7. DIMENSIONS LISTED AS FOLLOWS: ENGLISH FT-IN [METRIC] [mm]

FACE C



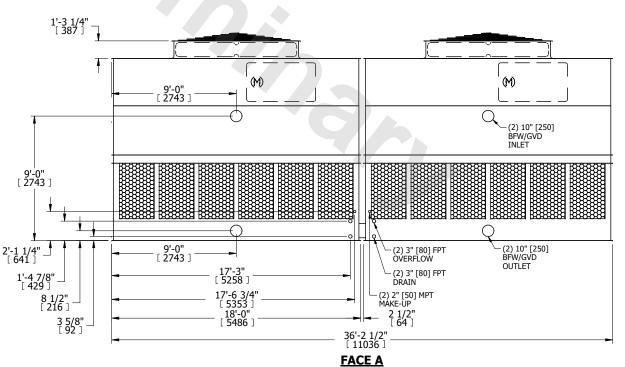


18680 lbs+ [8475] kg+

OPERATING

WEIGHT

33880 lbs+ [15370] kg+



5760 lbs+ [2615] kg+

HEAVIEST SECTION

WEIGHT