UNIT	COOLING TOW	/ER
MODEL #	AT 210-3N36	SCALE NTS

EVAPCO, INC. Evapeo

DWG. # T3TM2C36-DRD-ST REV. 
SERIAL # DATE 8/29/2025

## NOTES:

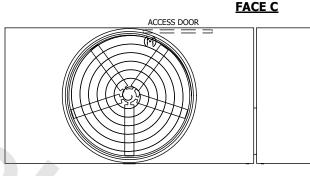
**SHIPPING** 

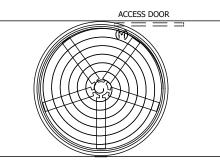
WEIGHT

- 1. (M)- FAN MOTOR LOCATION
- 2. HEAVIEST SECTION IS UPPER SECTION
- 3. MPT DENOTES MALE PIPE THREAD FPT DENOTES FEMALE PIPE THREAD BFW DENOTES BEVELED FOR WELDING GVD DENOTES GROOVED FLG DENOTES FLANGE
- 4. +UNIT WEIGHT DOES NOT INCLUDE ACCESSORIES (SEE ACCESSORY DRAWINGS)
- 5. MAKE-UP WATER PRESSURE 20 psi MIN [137 kPa], 50 psi MAX [344 kPa]
- 6. 3/4" [19MM] DIA. MOUNTING HOLES. REFER TO RECOMENDED STEEL SUPPORT DRAWING.
- 7. DIMENSIONS LISTED AS FOLLOWS: ENGLISH FT-IN

[METRIC] [mm]

FACE B PLAN VIEW



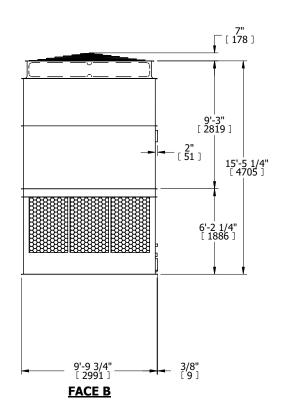


NO. OF SHIPPING SECTIONS

**FACE D** 

DRAWN BY: JLG

FACE A

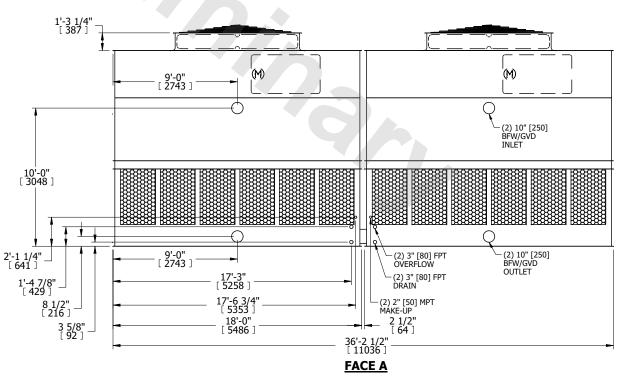


20860 lbs+ [9465] kg+

**OPERATING** 

WEIGHT

36060 lbs+ [16360] kg+



6850 lbs+ [3110] kg+

HEAVIEST SECTION

WEIGHT