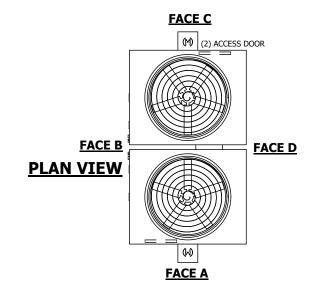
UNIT	COOLING TOWER		
MODEL #	AT 217-2H11	SCALE NTS	

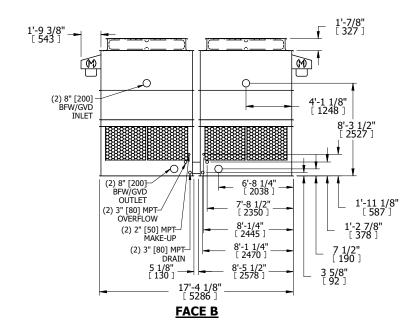
EVAPCO, INC. Evapeo

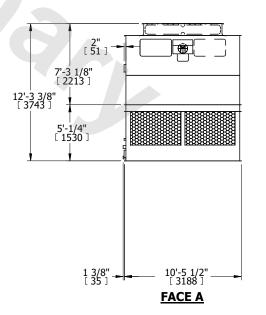
DWG. #	T3171124-DRG-ST	REV.
ERIAL #		DATE 7/15/2025

NOTES:

- 1. (M)- FAN MOTOR LOCATION
- 2. HÉAVIEST SECTION IS UPPER SECTION
- 3. MPT DENOTES MALE PIPE THREAD
 FPT DENOTES FEMALE PIPE THREAD
 BFW DENOTES BEVELED FOR WELDING
 GVD DENOTES GROOVED
 FLG DENOTES FLANGE
- 4. +UNIT WEIGHT DOES NOT INCLUDE ACCESSORIES (SEE ACCESSORY DRAWINGS)
- 5. MAKE-UP WATÈR PRESSURE 20 psi MIN [137 kPa], 50 psi MAX [344 kPa]
- 6. 3/4" [19MM] DIA. MOUNTING HOLES. REFER TO RECOMMENDED STEEL SUPPORT DRAWING
- 7. DIMENSIONS LISTED AS FOLLOWS: ENGLISH FT-IN [METRIC] [mm]







SHIPPING WEIGHT 9640 lbs+ [4375] kg+ OPERATING WEIGHT 16240 lbs+ [7370] kg+ HEAVIEST SECTION WEIGHT 3100 lbs+ [1410] kg+ NO. OF SHIPPING SECTIONS 4 DRAWN BY: JLG