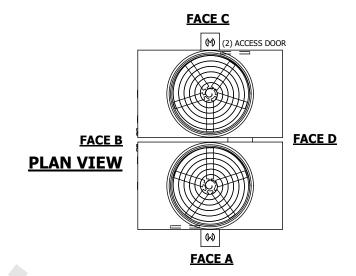
UNIT COOLING TOWER		WER
MODEL #	AT 217-4L14	SCALE NTS

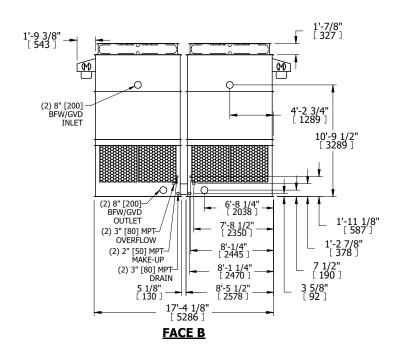
EVAPCO, INC. Evapeo

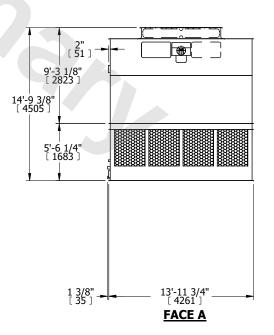
DWG. # T3171448-DRG-ST REV. SERIAL # DATE 7/18/2025

NOTES:

- 1. (M)- FAN MOTOR LOCATION
- 2. HEAVIEST SECTION IS UPPER SECTION
- 3. MPT DENOTES MALE PIPE THREAD FPT DENOTES FEMALE PIPE THREAD BFW DENOTES BEVELED FOR WELDING GVD DENOTES GROOVED FLG DENOTES FLANGE
- 4. +UNIT WEIGHT DOES NOT INCLUDE ACCESSORIES (SEE ACCESSORY DRAWINGS)
- 5. MAKE-UP WATER PRESSURE 20 psi MIN [137 kPa], 50 psi MAX [344 kPa]
- 6. 3/4" [19MM] DIA. MOUNTING HOLES. REFER TO RECOMMENDED STEEL SUPPORT DRAWING
- 7. DIMENSIONS LISTED AS FOLLOWS: ENGLISH FT-IN [METRIC] [mm]







SHIPPING WEIGHT 13700 lbs+ [6215] kg+ OPERATING WEIGHT 22720 lbs+ [10310] kg+ HEAVIEST SECTION WEIGHT 4710 lbs+ [2140] kg+ NO. OF SHIPPING SECTIONS 4 DRAWN BY: KDS