UNIT COOLING TOWER		VER
MODEL #	AT 312-3K60	SCALE NTS

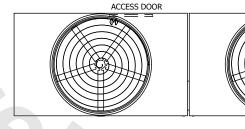
EVAPCO, INC. Evapeo

DWG. # T3126036-DRD-ST REV. SERIAL # DATE 9/3/2025

NOTES:

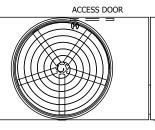
- 1. (M)- FAN MOTOR LOCATION
- 2. HÉAVIEST SECTION IS UPPER SECTION
- 3. MPT DENOTES MALE PIPE THREAD FPT DENOTES FEMALE PIPE THREAD BFW DENOTES BEVELED FOR WELDING GVD DENOTES GROOVED FLG DENOTES FLANGE
- 4. +UNIT WEIGHT DOES NOT INCLUDE ACCESSORIES (SEE ACCESSORY DRAWINGS)
- 5. MAKE-UP WATER PRESSURE 20 psi MIN [137 kPa], 50 psi MAX [344 kPa]
- 6. 3/4" [19MM] DIA. MOUNTING HOLES. REFER TO RECOMMENDED STEEL SUPPORT DRAWING
- 7. DIMENSIONS LISTED AS FOLLOWS: ENGLISH FT-IN [METRIC] [mm]

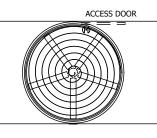




FACE B

PLAN VIEW

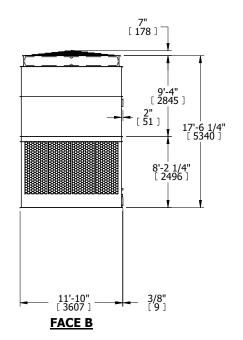


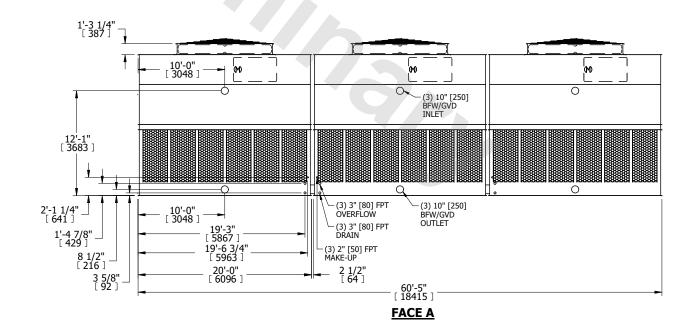


FACE D

DRAWN BY: KDS

FACE A





SHIPPING WEIGHT 37080 lbs+ [16820] kg+ OPERATING WEIGHT 68280 lbs+ [30975] kg+ HEAVIEST SECTION WEIGHT 7940 lbs+ [3605] kg+ NO. OF SHIPPING SECTIONS 6