UNIT	COOLING TOWER	
MODEL #	AT 19-4G8	SCALE NTS

EVAPCO, INC. EVAPCO

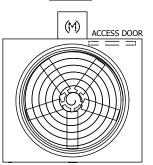
DWG. # T3090848-DRD-ST REV. SERIAL # DATE 9/11/2025

NOTES:

- 1. (M)- FAN MOTOR LOCATION
- 2. HÉAVIEST SECTION IS UPPER SECTION
- 3. MPT DENOTES MALE PIPE THREAD
 FPT DENOTES FEMALE PIPE THREAD
 BFW DENOTES BEVELED FOR WELDING
 GVD DENOTES GROOVED
 FLG DENOTES FLANGE
- 4. +UNIT WEIGHT DOES NOT INCLUDE ACCESSORIES (SEE ACCESSORY DRAWINGS)
- 5. MAKE-UP WATER PRESSURE 20 psi MIN [137 kPa], 50 psi MAX [344 kPa]
- 6. 3/4" [19MM] DIA. MÖUNTING HOLES. REFER TO RECOMENDED STEEL SUPPORT DRAWING.
- 7. DIMENSIONS LISTED AS FOLLOWS: ENGLISH FT-IN [METRIC] [mm]

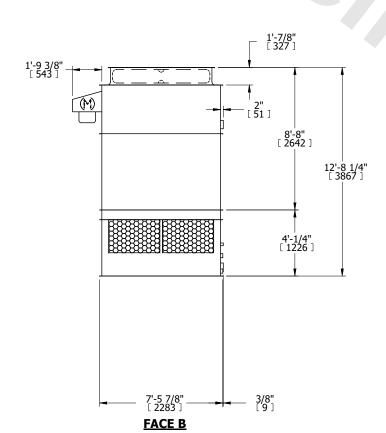


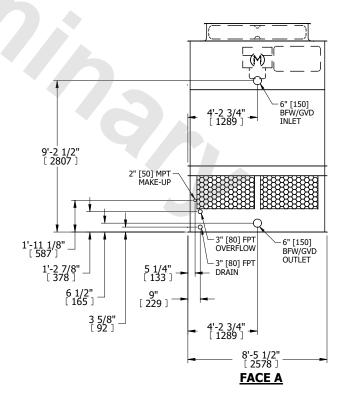




FACE D

FACE A





SHIPPING WEIGHT 4050 lbs+ [1840] kg+ OPERATING WEIGHT

6470 lbs+ [2935] kg+

HEAVIEST SECTION WEIGHT

2780 lbs+ [1265] kg+

NO. OF SHIPPING SECTIONS

DRAWN BY: JLG