UNIT	COOLING TOWER	
MODEL #	AT 26-4G17	SCALE NTS

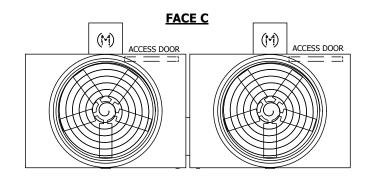
## EVAPCO, INC. Evapeo

DWG. # T3061748-DRD-ST REV. SERIAL # DATE 8/23/2025

## NOTES:

- 1. (M)- FAN MOTOR LOCATION
- 2. HÉAVIEST SECTION IS UPPER SECTION
- 3. MPT DENOTES MALE PIPE THREAD
  FPT DENOTES FEMALE PIPE THREAD
  BFW DENOTES BEVELED FOR WELDING
  GVD DENOTES GROOVED
  FLG DENOTES FLANGE
- 4. +UNIT WEIGHT DOES NOT INCLUDE ACCESSORIES (SEE ACCESSORY DRAWINGS)
- 5. MAKE-UP WATER PRESSURE 20 psi MIN [137 kPa], 50 psi MAX [344 kPa]
- 3/4" [19MM] DIA. MOUNTING HOLES.
   REFER TO RECOMMENDED STEEL SUPPORT DRAWING
- 7. DIMENSIONS LISTED AS FOLLOWS: ENGLISH FT-IN [METRIC] [mm]

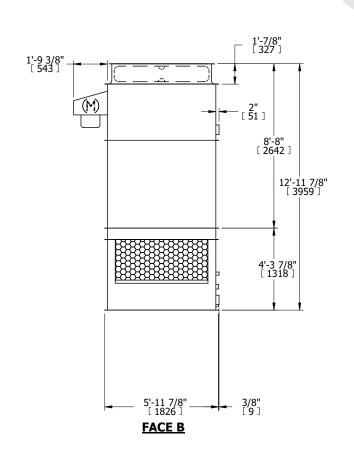


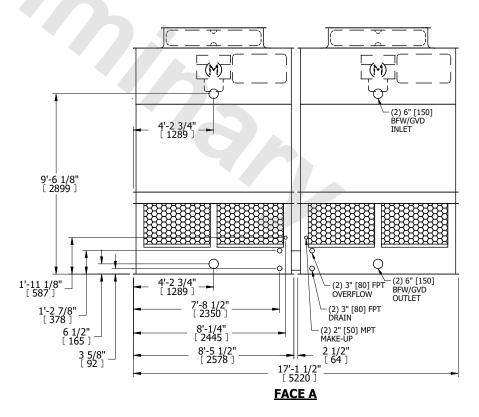


FACE D

DRAWN BY: JLG

## **FACE A**





 
 SHIPPING WEIGHT
 7160 lbs+ [3250] kg+
 OPERATING WEIGHT
 11240 lbs+ [5100] kg+
 HEAVIEST SECTION WEIGHT
 2430 lbs+ [1105] kg+
 NO. OF SHIPPING SECTIONS