UNIT COOLING TOWER

MODEL # AT 224-2L20 SCALE NTS

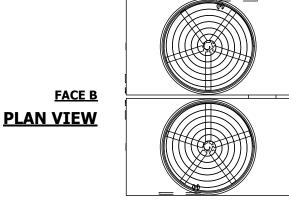
EVAPCO, INC. Evapeo

DWG. # T3242024-DRC-ST REV.
SERIAL # DATE 8/16/2025

NOTES:

- 1. (M)- FAN MOTOR LOCATION
- 2. HÉAVIEST SECTION IS UPPER SECTION
- 3. MPT DENOTES MALE PIPE THREAD FPT DENOTES FEMALE PIPE THREAD BFW DENOTES BEVELED FOR WELDING GVD DENOTES GROOVED FLG DENOTES FLANGE
- 4. +UNIT WEIGHT DOES NOT INCLUDE ACCESSORIES (SEE ACCESSORY DRAWINGS)
- 5. MAKE-UP WATER PRESSURE 20 psi MIN [137 kPa], 50 psi MAX [344 kPa]
- 6. 3/4" [19MM] DIA. MOUNTING HOLES. REFER TO RECOMENDED STEEL SUPPORT DRAWING.
- 7. DIMENSIONS LISTED AS FOLLOWS: ENGLISH FT-IN [METRIC] [mm]



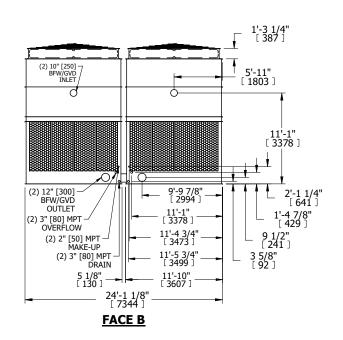


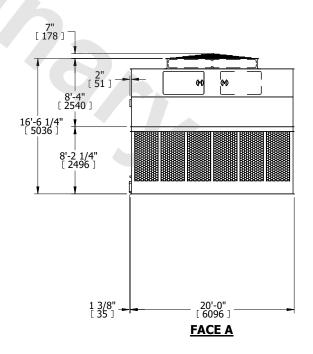
FACE C

(2) ACCESS DOOR

FACE D

FACE A





SHIPPING WEIGHT 23760 lbs+ [10780] kg+ OPERATING WEIGHT 44560 lbs+ [20215] kg+ HEAVIEST SECTION WEIGHT 7260 lbs+ [3295] kg+ NO. OF SHIPPING SECTIONS 4 DRAWN BY: BLL