UNIT	COOLING TOWER	
MODEL #	AT 224-4L20	SCALE NTS

EVAPCO, INC. Evapeo

DWG. # T3242048-DRF-ST REV. SERIAL # DATE 8/19/2025

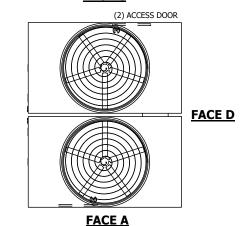
NOTES:

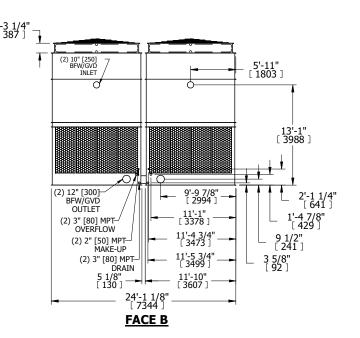
- 1. (M)- FAN MOTOR LOCATION
- 2. HÉAVIEST SECTION IS UPPER SECTION
- 3. MPT DENOTES MALE PIPE THREAD
 FPT DENOTES FEMALE PIPE THREAD
 BFW DENOTES BEVELED FOR WELDING
 GVD DENOTES GROOVED
 FLG DENOTES FLANGE
- 4. +UNIT WEIGHT DOES NOT INCLUDE ACCESSORIES (SEE ACCESSORY DRAWINGS)
- 5. MAKE-UP WATÈR PRESSURE 20 psi MIN [137 kPa], 50 psi MAX [344 kPa]
- 6. 3/4" [19MM] DIA. MOUNTING HOLES. REFER TO RECOMMENDED STEEL SUPPORT DRAWING
- 7. DIMENSIONS LISTED AS FOLLOWS: ENGLISH FT-IN [METRIC] [mm]

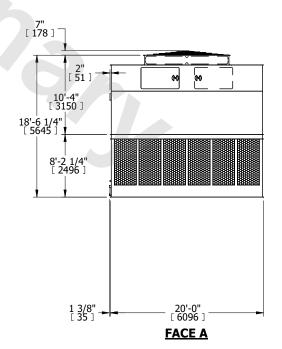


FACE B

PLAN VIEW







SHIPPING WEIGHT 27020 lbs+ [12260] kg+ OPERATING WEIGHT 47820 lbs+ [21695] kg+ HEAVIEST SECTION WEIGHT 8890 lbs+ [4035] kg+ NO. OF SHIPPING SECTIONS 4 DRAWN BY: KDS