UNIT CLOSED CIRCUIT COOLER			EVADOO TNO evapoo	DWG. # EG171208-DRC-SF	
MODEL #	eco-ATWB 17-4J12-Z	SCALE NTS	EVAPCO, INC.	SERIAL #	
NOTES: 1. (M)- FAN MOTOR LOCATION 2. MEANIFEST SECTION IS LIBBER SECTION				<u>F.</u>	ACE C

- 2. HEAVIEST SECTION IS UPPER SECTION
- 3. MPT DENOTES MALE PIPE THREAD
 FPT DENOTES FEMALE PIPE THREAD
 BFW DENOTES BEVELED FOR WELDING
 GVD DENOTES GROOVED
 FLG DENOTES FLANGE
 PE DENOTES PLAIN END
- 4. +UNIT WEIGHT DOES NOT INCLUDE ACCESSORIES (SEE ACCESSORY DRAWINGS)
- 5. MAKE-UP WATER PRESSURE 20 psi MIN [137 kPa], 50 psi MAX [344 kPa]
- 6. *-APPROXIMATE DIMENSIONS DO NOT USE FOR PRE-FABRICATION OF CONNECTING PIPING
- 7. SERIES FLOW PIPING AND AUX. CROSSOVER DRAIN BY OTHERS
- 8. 3/4" [19MM] DIA. MOUNTING HOLES. REFER TO RECOMMENDED STEEL SUPPORT DRAWING.
- 9. DIMENSIONS LISTED AS FOLLOWS: ENGLISH FT-IN METRIC [mm]

SHIPPING

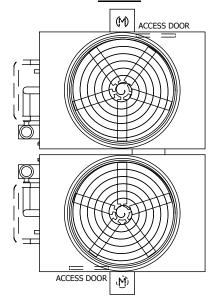
WEIGHT



HEAVIEST SECTION

WEIGHT

12350 lbs+ [5605] kg+

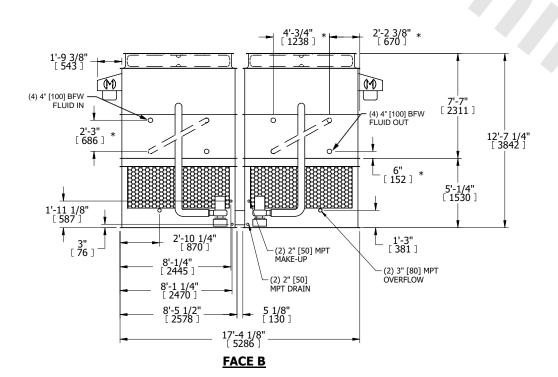


REV.

FACE D

DRAWN BY: JLG

DATE 9/12/2025

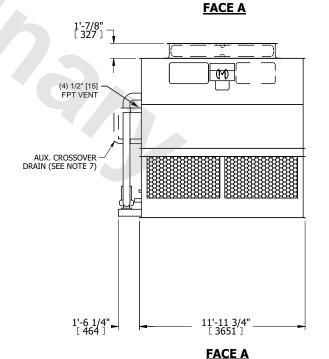


OPERATING

WEIGHT

40420 lbs+ [18335] kg+

28440 lbs+ [12905] kg+



NO. OF SHIPPING SECTIONS