UNIT	CONDENSER	
MODEL #	eco-ATC-372A	SCALE NTS

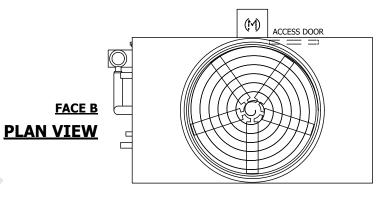
EVAPCO, INC. Evapco



DWG. # REV. EG091408-DRC-ST DATE 7/24/2025 SERIAL #

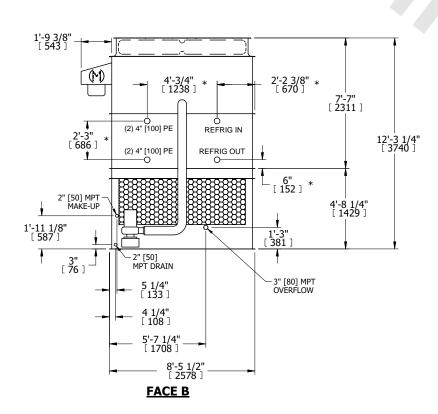
- 1. (M)- FAN MOTOR LOCATION
- 2. HÉAVIEST SECTION IS UPPER SECTION
- 3. MPT DENOTES MALE PIPE THREAD FPT DENOTES FEMALE PIPE THREAD BFW DENOTES BEVELED FOR WELDING **GVD DENOTES GROOVED** FLG DENOTES FLANGE PE DENOTES PLAIN END
- 4. +UNIT WEIGHT DOES NOT INCLUDE ACCESSORIES (SEE ACCESSORY DRAWINGS)
- 5. MAKE-UP WATER PRESSURE 20 psi MIN [137 kPa], 50 psi MAX [344 kPa]
- 6. *-APPROXIMATE DIMENSIONS DO NOT USE FOR PRE-FABRICATION OF CONNECTING
- 7. 3/4" [19MM] DIA. MOUNTING HOLES. REFER TO RECOMMENDED STEEL SUPPORT DRAWING.
- 8. DIMENSIONS LISTED AS FOLLOWS: **ENGLISH FT-IN** METRIC [mm]

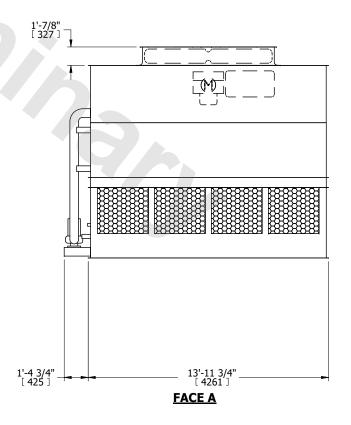




FACE D

FACE A





SHIPPING 16030 lbs+ [7275] kg+ WEIGHT

OPERATING WEIGHT

20870 lbs+ [9470] kg+

HEAVIEST SECTION WEIGHT

13950 lbs+ [6330] kg+

NO. OF SHIPPING SECTIONS

DRAWN BY: JLG