UNIT	COOLING TOWER			
MODEL#	AT 214-3P36	SCALE	NTS	

EVAPCO, INC. Evapeo

DWG. # T4143636-DRA-ST	REV	-
SERIAL#	DATE:	8/9/2025

NOTES:

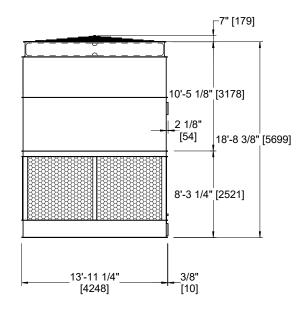
- 1. (M)- FAN MOTOR LOCATION
- 2. HEAVIEST SECTION IS FAN/CASING SECTION
- 3. MPT DENOTES MALE PIPE THREAD FPT DENOTES FEMALE PIPE THREAD BFW DENOTES BEVELED FOR WELDING **GVD DENOTES GROOVED** FLG DENOTES FLANGE
- 4. +UNIT WEIGHT DOES NOT INCLUDE ACCESSORIES (SEE ACCESSORY DRAWINGS)
- 5. 3/4" [19MM] DIA. MOUNTING HOLES. REFER TO RECOMMENDED STEEL SUPPORT DRAWING
- 6. DIMENSIONS LISTED AS FOLLOWS: **ENGLISH FT-IN** [METRIC] [mm]
- 7. MAKE-UP WATER PRESSURE 20 psi MIN [137 kPa], 50 psi MAX [344 kPa]

FACE B

34280 lbs+ [15550] kg+

SHIPPING

WEIGHT

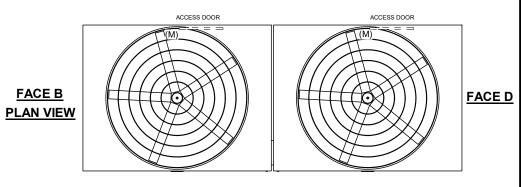


OPERATING

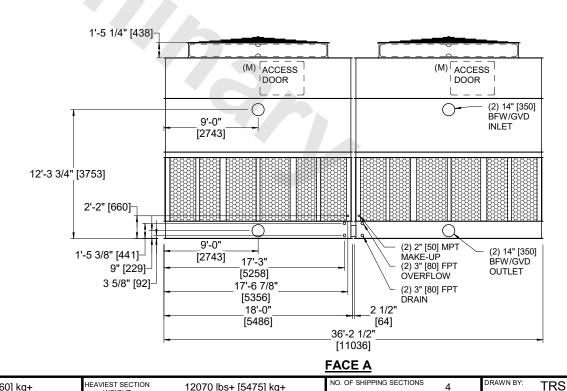
WEIGHT

53700 lbs+ [24360] kg+

FACE C



FACE A



12070 lbs+ [5475] kg+

WEIGHT