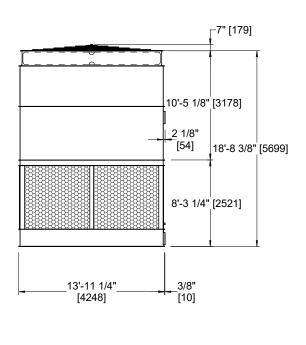
UNIT	COOLING TOWER			
MODEL #	AT 214-3M36	SCALE	NTS	

# EVAPCO, INC. Evapco

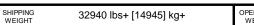
DWG. # T4143636-DRA-ST	REV	-
SERIAL#	DATE:	8/13/2025

#### NOTES:

- 1. (M)- FAN MOTOR LOCATION
- 2. HEAVIEST SECTION IS FAN/CASING SECTION
- 3. MPT DENOTES MALE PIPE THREAD
  FPT DENOTES FEMALE PIPE THREAD
  BFW DENOTES BEVELED FOR WELDING
  GVD DENOTES GROOVED
  FLG DENOTES FLANGE
- 4. +UNIT WEIGHT DOES NOT INCLUDE ACCESSORIES (SEE ACCESSORY DRAWINGS)
- 5. 3/4" [19MM] DIA. MOUNTING HOLES. REFER TO RECOMMENDED STEEL SUPPORT DRAWING
- 6. DIMENSIONS LISTED AS FOLLOWS: ENGLISH FT-IN [METRIC] [mm]
- 7. MAKE-UP WATER PRESSURE 20 psi MIN [137 kPa], 50 psi MAX [344 kPa]



### FACE B



OPERATING 52360 lb

52360 lbs+ [23755] kg+

HEAVIEST SECTION WEIGHT 11400 lbs+ [5175] kg+

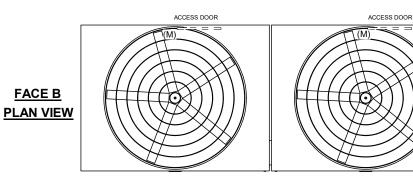
NO. OF SHIPPING SECTIONS

4 DRAV

DRAWN BY: TRS

**FACE D** 

## FACE C



### FACE A

