UNIT	COOLING TOWER	
MODEL #	AT 19-2H8	SCALE NTS

EVAPCO, INC. Evapco

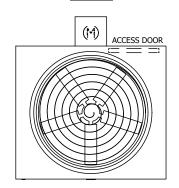
DWG. # REV. T3090824-DRD-ST DATE 6/26/2025 SERIAL #

NOTES:

- 1. (M)- FAN MOTOR LOCATION
- 2. HÉAVIEST SECTION IS UPPER SECTION
- 3. MPT DENOTES MALE PIPE THREAD FPT DENOTES FEMALE PIPE THREAD BFW DENOTES BEVELED FOR WELDING **GVD DENOTES GROOVED** FLG DENOTES FLANGE
- 4. +UNIT WEIGHT DOES NOT INCLUDE ACCESSORIES (SEE ACCESSORY DRAWINGS)
- 5. MAKE-UP WATER PRESSURE
- 20 psi MIN [137 kPa], 50 psi MAX [344 kPa] 6. 3/4" [19MM] DIA. MOUNTING HOLES. REFER TO
- RECOMENDED STEEL SUPPORT DRAWING.
- 7. DIMENSIONS LISTED AS FOLLOWS: **ENGLISH FT-IN** [METRIC] [mm]

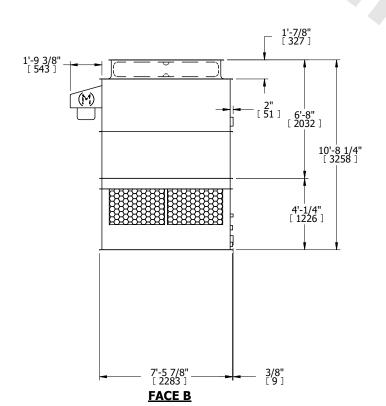


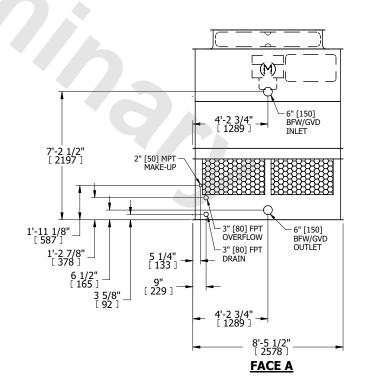
FACE B PLAN VIEW



FACE D

FACE A





2320 lbs+ [1055] kg+

SHIPPING OPERATING 3590 lbs+ [1630] kg+ 6010 lbs+ [2730] kg+ WEIGHT WEIGHT WEIGHT

HEAVIEST SECTION

NO. OF SHIPPING SECTIONS

DRAWN BY: JLG