UNIT	COOLING TO	WER
MODEL #	AT 19-2J9	SCALE NTS

EVAPCO, INC. Evapeo

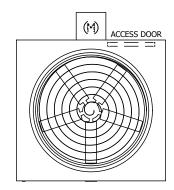
DWG. # T3090924-DRD-ST REV. SERIAL # DATE 6/23/2025

NOTES:

- 1. (M)- FAN MOTOR LOCATION
- 2. HÉAVIEST SECTION IS UPPER SECTION
- 3. MPT DENOTES MALE PIPE THREAD FPT DENOTES FEMALE PIPE THREAD BFW DENOTES BEVELED FOR WELDING GVD DENOTES GROOVED
- FLG DENOTES FLANGE 4. +UNIT WEIGHT DOES NOT INCLUDE
- ACCESSORIES (SEE ACCESSORY DRAWINGS)
 5. MAKE-UP WATER PRESSURE
- 20 psi MiN [137 kPa], 50 psi MAX [344 kPa]
 6. 3/4" [19MM] DIA. MOUNTING HOLES. REFER TO RECOMENDED STEEL SUPPORT DRAWING.
- 7. DIMENSIONS LISTED AS FOLLOWS: ENGLISH FT-IN [METRIC] [mm]

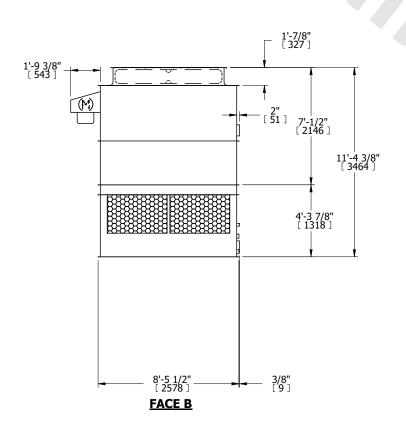


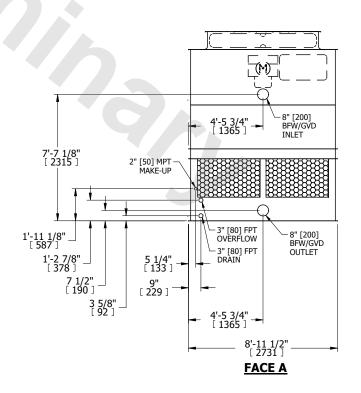
FACE B
PLAN VIEW



FACE D

FACE A





SHIPPING WEIGHT 4250 lbs+ [1930] kg+ OPERATING WEIGHT

7090 lbs+ [3220] kg+

HEAVIEST SECTION WEIGHT

2810 lbs+ [1275] kg+

NO. OF SHIPPING SECTIONS

DRAWN BY: JLG