UNIT	COOLING TOWER	
MODEL #	AT 19-4J11	SCALE NTS

EVAPCO, INC. Evapco



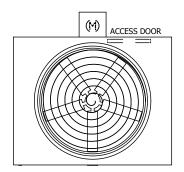
DWG. # REV. T3091148-DRD-ST DATE 7/20/2025 SERIAL #

NOTES:

- 1. (M)- FAN MOTOR LOCATION
- 2. HÉAVIEST SECTION IS UPPER SECTION
- 3. MPT DENOTES MALE PIPE THREAD FPT DENOTES FEMALE PIPE THREAD BFW DENOTES BEVELED FOR WELDING **GVD DENOTES GROOVED** FLG DENOTES FLANGE
- 4. +UNIT WEIGHT DOES NOT INCLUDE ACCESSORIES (SEE ACCESSORY DRAWINGS)
- 5. MAKE-UP WATER PRESSURE 20 psi MIN [137 kPa], 50 psi MAX [344 kPa]
- 6. 3/4" [19MM] DIA. MOUNTING HOLES. REFER TO RECOMENDED STEEL SUPPORT DRAWING.
- 7. DIMENSIONS LISTED AS FOLLOWS: **ENGLISH FT-IN** [METRIC] [mm]

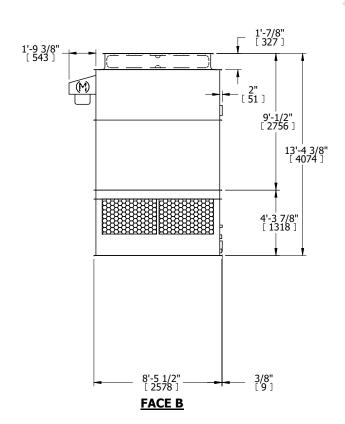


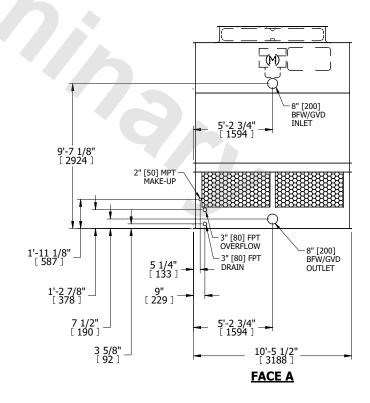
FACE B PLAN VIEW



FACE D

FACE A





DRAWN BY: JLG NO. OF SHIPPING SECTIONS **SHIPPING** OPERATING HEAVIEST SECTION 5470 lbs+ [2485] kg+ 8770 lbs+ [3980] kg+ 3870 lbs+ [1760] kg+ WEIGHT WEIGHT WEIGHT