UNIT	COOLING TOWER	
MODEL #	AT 19-3J12	SCALE NTS

EVAPCO, INC. Evapeo

DWG. #	T3091236-DRD-ST	REV
SERIAL #		DATE 7/18/2025

NOTES:

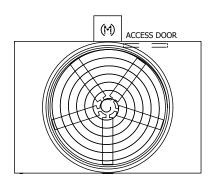
- 1. (M)- FAN MOTOR LOCATION
- 2. HÉAVIEST SECTION IS UPPER SECTION
- 3. MPT DENOTES MALE PIPE THREAD FPT DENOTES FEMALE PIPE THREAD BFW DENOTES BEVELED FOR WELDING **GVD DENOTES GROOVED** FLG DENOTES FLANGE
- 4. +UNIT WEIGHT DOES NOT INCLUDE ACCESSORIES (SEE ACCESSORY DRAWINGS)
- 5. 3/4" [19MM] DIA. MOUNTING HOLES. REFER TO RECOMENDED STEEL SUPPORT DRAWING.
- 6. DIMENSIONS LISTED AS FOLLOWS:

ENGLISH FT-IN [METRIC] [mm]



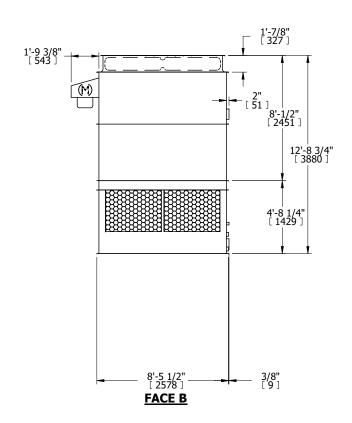
FACE C

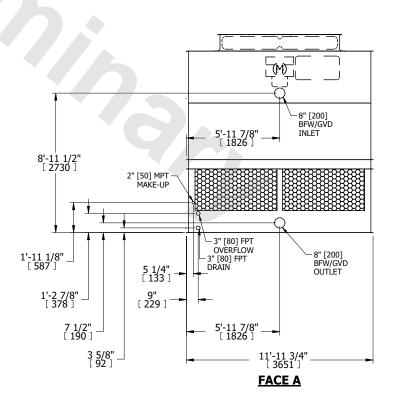
FACE B PLAN VIEW



FACE D

FACE A





DRAWN BY: JLG SHIPPING NO. OF SHIPPING SECTIONS OPERATING HEAVIEST SECTION 5660 lbs+ [2570] kg+ 9520 lbs+ [4320] kg+ 3900 lbs+ [1770] kg+ WEIGHT WEIGHT WEIGHT