UNIT **CLOSED CIRCUIT COOLER** MODEL # NTS ATWB 9-6K9-Z

DWG. # REV. WB3090912-DRC-SF DATE 6/18/2025 SERIAL #

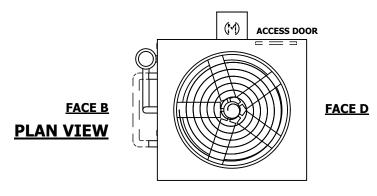
NOTES:

- 1. (M) FAN MOTOR LOCATION
- 2. HÉAVIEST SECTION IS UPPER SECTION
- 3. MPT DENOTES MALE PIPE THREAD FPT DENOTES FEMALE PIPE THREAD BFW DENOTES BEVELED FOR WELDING **GVD DENOTES GROOVED** FLG DENOTES FLANGE PE DENOTES PLAIN END
- 4. + UNIT WEIGHT DOES NOT INCLUDE ACCESSORIES (SEE SEPARATE DRAWINGS FOR ACCESSORIES)
- 5. MAKE-UP WATER PRESSURE
- 20 psi MIN [137 kPa], 50 psi MAX [344 kPa] 6. * APPROXIMATE DIMENSIONS DO NOT USE FOR PRE-FABRICATION OF CONNECTING
- 7. SERIES FLOW PIPING AND AUX. CROSSOVER **DRAIN BY OTHERS**
- 8. 3/4" [19MM] DIA. MOUNTING HOLES. REFER TO RECOMMENDED STEEL SUPPORT DRAWING.
- 9. DIMENSIONS LISTED AS FOLLOWS:

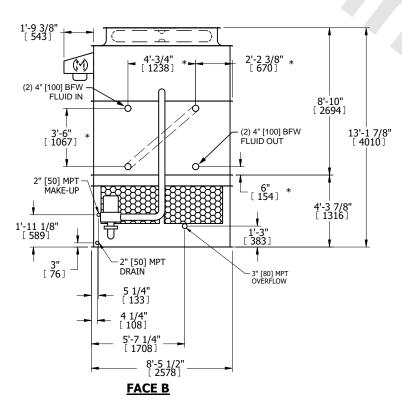
ENGLISH FT-IN METRIC [mm]

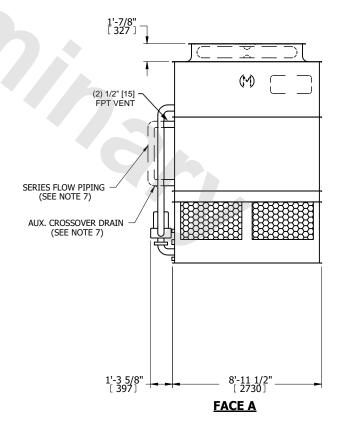
EVAPCO, INC. evapco

FACE C



FACE A





SHIPPING 11880 lbs+ [5390] kg+ WEIGHT

OPERATING WEIGHT

17120 lbs+ [7770] kg+

HEAVIEST SECTION WEIGHT

10440 lbs+ [4740] kg+

NO. OF SHIPPING SECTIONS

DRAWN BY: JLG