UNIT CLOSED CIRCUIT COOLER

MODEL # eco-ATWB 9-6K12-Z SCALE NTS

EVAPCO, INC. Evapeo

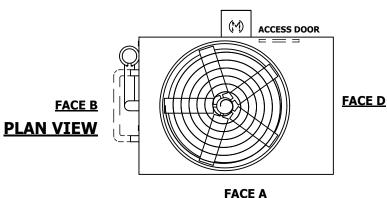
DWG. # WB3091212-DRC-SF REV. SERIAL # DATE 6/16/2025

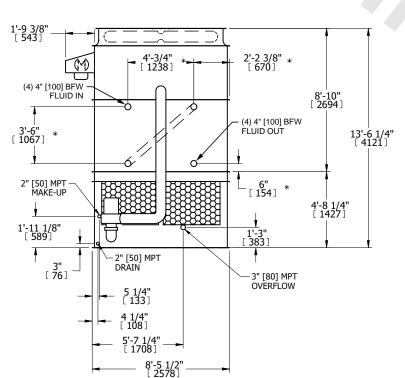
NOTES:

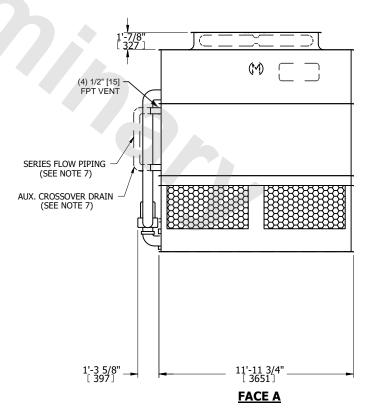
- 1. (M) FAN MOTOR LOCATION
- 2. HÉAVIEST SECTION IS UPPER SECTION
- 3. MPT DENOTES MALE PIPE THREAD FPT DENOTES FEMALE PIPE THREAD BFW DENOTES BEVELED FOR WELDING GVD DENOTES GROOVED FLG DENOTES FLANGE PE DENOTES PLAIN END
- 4. + UNIT WEIGHT DOES NOT INCLUDE ACCESSORIES (SEE SEPARATE DRAWINGS FOR ACCESSORIES)
- 5. MAKE-UP WATER PRESSURE 20 psi MIN [137 kPa], 50 psi MAX [344 kPa]
- 6. * APPROXIMATE DIMENSIONS DO NOT USE FOR PRE-FABRICATION OF CONNECTING PIPING
- 7. SERIES FLOW PIPING AND AUX. CROSSOVER DRAIN BY OTHERS
- 8. 3/4" [19MM] DIA. MOUNTING HOLES. REFER TO RECOMMENDED STEEL SUPPORT DRAWING.
- 9. DIMENSIONS LISTED AS FOLLOWS: FNGLISH FT-IN

ENGLISH FT-IN METRIC [mm]









SHIPPING WEIGHT

18680 lbs+ [8475] kg+

OPERATING WEIGHT

FACE B

25800 lbs+ [11705] kg+

HEAVIEST SECTION WEIGHT

16810 lbs+ [7625] kg+

NO. OF SHIPPING SECTIONS

DRAWN BY: JLG