| UNIT | COOLING TOWER | |
|---------|---------------|-----------|
| MODEL # | AT 110-2L18 | SCALE NTS |

EVAPCO, INC. Evapeo

FACE B

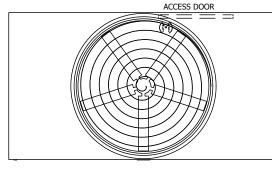
PLAN VIEW

| WG. # | T3TM1824-DRD-ST | REV. |
|---------|-----------------|----------------|
| ERIAL # | | DATE 6/10/2025 |

NOTES:

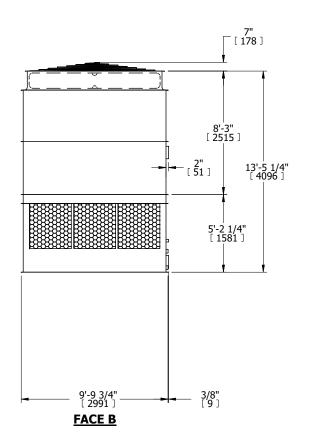
- 1. (M)- FAN MOTOR LOCATION
- 2. HÉAVIEST SECTION IS UPPER SECTION
- 3. MPT DENOTES MALE PIPE THREAD
 FPT DENOTES FEMALE PIPE THREAD
 BFW DENOTES BEVELED FOR WELDING
 GVD DENOTES GROOVED
 FLG DENOTES FLANGE
- 4. +UNIT WEIGHT DOES NOT INCLUDE ACCESSORIES (SEE ACCESSORY DRAWINGS)
- 5. MAKE-UP WATER PRESSURE 20 psi MIN [137 kPa], 50 psi MAX [344 kPa]
- 6. 3/4" [19MM] DIA. MOUNTING HOLES. REFER TO RECOMMENDED STEEL SUPPORT DRAWING
- 7. DIMENSIONS LISTED AS FOLLOWS: ENGLISH FT-IN [METRIC] [mm]

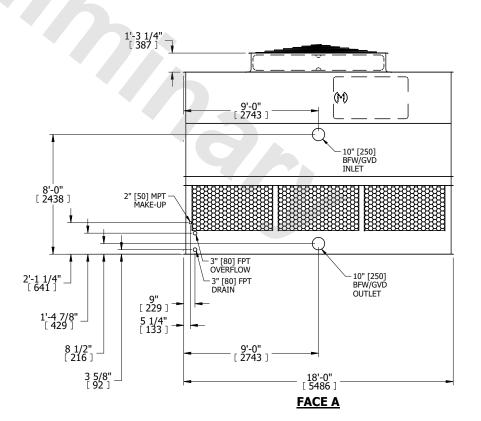




FACE D

FACE A





SHIPPING 9360 lbs+ [4250] kg+ WEIGHT

OPERATING WEIGHT

16960 lbs+ [7695] kg+

HEAVIEST SECTION WEIGHT

5810 lbs+ [2640] kg+

NO. OF SHIPPING SECTIONS

DRAWN BY: KDS