UNIT	COOLING TO	WER
MODEL #	AT 19-2J9	SCALE NTS



DWG. # REV. T3090924-DRD-ST DATE 6/18/2025 SERIAL #

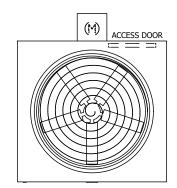
## NOTES:

- 1. (M)- FAN MOTOR LOCATION
- 2. HÉAVIEST SECTION IS UPPER SECTION
- 3. MPT DENOTES MALE PIPE THREAD FPT DENOTES FEMALE PIPE THREAD BFW DENOTES BEVELED FOR WELDING **GVD DENOTES GROOVED** FLG DENOTES FLANGE
- 4. +UNIT WEIGHT DOES NOT INCLUDE ACCESSORIES (SEE ACCESSORY DRAWINGS)
- 5. MAKE-UP WATER PRESSURE
- 20 psi MIN [137 kPa], 50 psi MAX [344 kPa] 6. 3/4" [19MM] DIA. MOUNTING HOLES. REFER TO RECOMENDED STEEL SUPPORT DRAWING.
- 7. DIMENSIONS LISTED AS FOLLOWS: **ENGLISH FT-IN**

[METRIC] [mm]

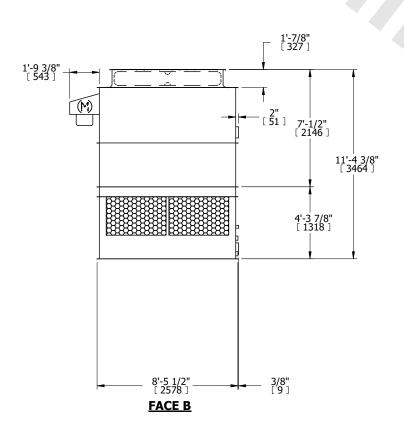
## **FACE C**

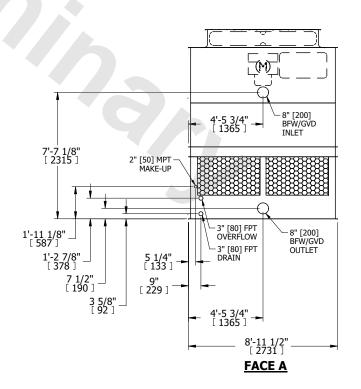
**FACE B PLAN VIEW** 



**FACE D** 

**FACE A** 





**SHIPPING** WEIGHT

4250 lbs+ [1930] kg+

OPERATING WEIGHT

7090 lbs+ [3220] kg+

HEAVIEST SECTION WEIGHT

2810 lbs+ [1275] kg+

NO. OF SHIPPING SECTIONS

DRAWN BY: JLG